SUMMARY OF PRODUCT CHARACTERISTICS

1. Name of the medicinal product

Tykodas 50

Tykodas 70

2. Qualitative and quantitative composition

Tykodas 50 mg film-coated tablets

Each film-coated tablet contains 50 mg Dasatinib anhydrous

Excipient with known effect

Each film-coated tablet contains 67.5 mg of lactose monohydrate.

Tykodas 70 mg film-coated tablets

Each film coated tablet contains 70 mg Dasatinib anhydrous

Excipient with known effect

Each film-coated tablet contains 94.5 mg of lactose monohydrate.

For the full list of excipients, see section 6.1.

3. Pharmaceutical form

Film-coated tablet (tablet).

Tykodas 50 mg film-coated tablets

White to off-white, oval, biconvex, film-coated tablet with "DAS" debossed on one side and "50" on the other side.

Tykodas 70 mg film-coated tablets

White to off-white, round, biconvex, film-coated tablet with "DAS" debossed on one side and "70" on the other side.

4. Clinical particulars

4.1 Therapeutic indications

Dasatinib is indicated for the treatment of adult patients with:

- newly diagnosed Philadelphia chromosome positive (Ph+) chronic myelogenous leukaemia (CML) in the chronic phase.
- chronic, accelerated or blast phase CML with resistance or intolerance to prior therapy including imatinib.
- Ph+ acute lymphoblastic leukaemia (ALL) and lymphoid blast CML with resistance or intolerance to prior therapy.

Dasatinib is indicated for the treatment of paediatric patients with:

- newly diagnosed Ph+ CML in chronic phase (Ph+ CML-CP) or Ph+ CML-CP resistant or intolerant to prior therapy including imatinib.
- newly diagnosed Ph+ ALL in combination with chemotherapy.

4.2 Posology and method of administration

Therapy should be initiated by a physician experienced in the diagnosis and treatment of patients with leukaemia.

Posology

Adult patients

The recommended starting dose for chronic phase CML is 100 mg dasatinib once daily.

The recommended starting dose for accelerated, myeloid or lymphoid blast phase (advanced phase) CML or Ph+ ALL is 140 mg once daily (see section 4.4).

Paediatric population (Ph+CML-CP and Ph+ALL)

Dosing for children and adolescents is on the basis of body weight (see Table 1). Dasatinib is administered orally once daily in the form of either dasatinib film-coated tablets or dasatinib powder for oral suspension. The dose should be recalculated every 3 months based on changes in body weight, or more often if necessary. The tablet is not recommended for patients weighing less than 10 kg; the powder for oral suspension should be used for these patients. Dose increase or reduction is recommended based on individual patient response and tolerability. There is no experience with dasatinib treatment in children under 1 year of age.

Dasatinib film-coated tablets and dasatinib powder for oral suspension are not bioequivalent. Patients who are able to swallow tablets and who desire to switch from dasatinib powder for oral suspension to dasatinib tablets or patients who are not able to swallow tablets and who desire to switch from tablets to oral suspension, may do so, provided that the correct dosing recommendations for the dosage form are followed.

The recommended starting daily dosage of dasatinib tablets in paediatric patients is shown in Table 1.

Table 1: Dosage of dasatinib tablets for paediatric patients with Ph+ CML-CP or Ph+ ALL			
Body weight (kg) ^a	Daily dose (mg)		
10 to less than 20 kg	40 mg		
20 to less than 30 kg	60 mg		
30 to less than 45 kg	70 mg		
at least 45 kg	100 mg		

^a The tablet is not recommended for patients weighing less than 10 kg; the powder for oral suspension should be used for these patients.

Treatment duration

In clinical studies, treatment with dasatinib in adults with Ph+ CML-CP, accelerated, myeloid or lymphoid blast phase (advanced phase) CML, or Ph+ ALL and paediatric patients with Ph+ CML-CP was continued until disease progression or until no longer tolerated by the patient. The effect of stopping treatment on long-term disease outcome after the achievement of a cytogenetic or molecular response [including complete cytogenetic response (CCyR), major molecular response (MMR) and MR4.5] has not been investigated.

In clinical studies, treatment with dasatinib in paediatric patients with Ph+ ALL was administered continuously, added to successive blocks of backbone chemotherapy, for a maximum duration of two years. In patients that receive a subsequent stem cell transplantation, Dasatinib can be administered for an additional year post-transplantation.

To achieve the recommended dose, Dasatinib is available as 20 mg, 50 mg, 70 mg, 80 mg, 100 mg and 140 mg film-coated tablets and powder for oral suspension (10 mg/mL suspension upon constitution). Dose increase or reduction is recommended based on patient response and tolerability.

Dose escalation

In clinical studies in adult CML and Ph+ ALL patients, dose escalation to 140 mg once daily (chronic phase CML) or 180 mg once daily (advanced phase CML or Ph+ ALL) was allowed in patients who did not achieve a haematologic or cytogenetic response at the recommended starting dose.

The following dose escalations shown in Table 2 are recommended in paediatric patients with Ph+ CML-CP who do not achieve a haematologic, cytogenetic and molecular response at the recommended time points, per current treatment guidelines, and who tolerate the treatment.

Table 2: Dose escalation for paediatric patients with Ph+ CML-CP

	Dose (maximum dose per day)		
	Starting dose Escalation		
Tablets	40 mg	50 mg	
	60 mg	70 mg	
	70 mg	90 mg	
	80 mg	120 mg	

Dose escalation is not recommended for paediatric patients with Ph+ ALL, as dasatinib is administered in combination with chemotherapy in these patients.

Dose adjustment for adverse reactions

Myelosuppression

In clinical studies, myelosuppression was managed by dose interruption, dose reduction, or discontinuation of study therapy. Platelet transfusion and red cell transfusion were used as appropriate. Haematopoietic growth factor has been used in patients with resistant myelosuppression.

Guidelines for dose modifications in adults are summarised in Table 3 and in paediatric patients with Ph+ CML-CP in Table 4. Guidelines for paediatric patients with Ph+ ALL treated in combination with chemotherapy are in a separate paragraph following the tables.

Table 3: Dose adjustments for neutropaenia and thrombocytopaenia in adults			
		1 Stop treatment until ANC \geq 1.0 x 10 ⁹ /L and platelets \geq 50 x 10 ⁹ /L.	
		2 Resume treatment at the original starting dose.	
Adults with chronic phase CML (starting dose 100 mg once daily)	ANC $< 0.5 \times 10^9/L$ and/or platelets $< 50 \times 10^9/L$	3 If platelets $< 25 \times 10^9/L$ and/or recurrence of ANC $< 0.5 \times 10^9/L$ for > 7 days, repeat step 1 and resume treatment at a reduced dose of 80 mg once daily for second episode. For third episode, further reduce dose to 50 mg once daily (for newly diagnosed patients) or discontinue (for patients resistant or intolerant to prior therapy including imatinib).	

Adults with accelerated and blast phase CML and Ph+ALL (starting dose 140 mg once daily)	ANC $< 0.5 \times 10^9$ /L and/or platelets $< 10 \times 10^9$ /L	 1 Check if cytopaenia is related to leukaemia (marrow aspirate or biopsy). 2 If cytopaenia is unrelated to leukaemia, stop treatment until ANC ≥ 1.0 x 10⁹/L and platelets ≥ 20 x 10⁹/L and resume at the original starting dose. 3 If recurrence of cytopaenia, repeat step 1 and resume treatment at a reduced dose of 100 mg once daily (second episode) or 80 mg once daily (third episode). 4 If cytopaenia is related to leukaemia,
		4 If cytopaenia is related to leukaemia, consider dose escalation to 180 mg once daily.

ANC: absolute neutrophil count

Table 4: Dose adjustments for neutropaenia and thrombocytopaenia in paediatric patients with Ph+ CML-CP

PN+ CVIL-CP					
1. If cytopaenia persists for more than 3 weeks, check if cytopaenia	Dose (maximum dose per day)				
is related to leukaemia (marrow aspirate or biopsy).		Original starting dose	One-level dose reduction	Two-level dose reduction	
2. If cytopaenia is unrelated to leukaemia, stop treatment until ANC \geq 1.0 × 10 ⁹ /L and platelets \geq 75 × 10 ⁹ /L and resume at the original starting dose or at a reduced dose.	Tablets	40 mg 60 mg 70 mg 100 mg	20 mg 40 mg 60 mg 80 mg	* 20 mg 50 mg 70 mg	
3. If cytopaenia recurs, repeat marrow aspirate/biopsy and resume treatment at a reduced dose.					

ANC: absolute neutrophil count *lower tablet dose not available

For paediatric patients with Ph+ CML-CP, if Grade ≥3 neutropaenia or thrombocytopaenia recurs during complete haematologic response (CHR), dasatinib should be interrupted, and may be subsequently resumed at a reduced dose. Temporary dose reductions for intermediate degrees of cytopaenia and disease response should be implemented as needed.

For paediatric patients with Ph+ ALL, no dose modification is recommended in cases of haematologic Grade 1 to 4 toxicities. If neutropaenia and/or thrombocytopaenia result in delay of the next block of treatment by more than 14 days, dasatinib should be interrupted and resumed at the same dose level once the next block of treatment is started. If neutropaenia and/or

thrombocytopaenia persist and the next block of treatment is delayed another 7 days, a bone marrow assessment should be performed to assess cellularity and percentage of blasts. If marrow cellularity is <10%, treatment with dasatinib should be interrupted until ANC >500/ μ L (0.5 x 10 9 /L), at which time treatment may be resumed at full dose. If marrow cellularity is >10%, resumption of treatment with dasatinib may be considered.

Non-haematologic adverse reactions

If a moderate, grade 2, non-haematologic adverse reaction develops with dasatinib, treatment should be interrupted until the adverse reaction has resolved or returned to baseline. The same dose should be resumed if this is the first occurrence and the dose should be reduced if this is a recurrent adverse reaction. If a severe grade 3 or 4, non-haematologic adverse reaction develops with dasatinib, treatment must be withheld until the adverse reaction has resolved. Thereafter, treatment can be resumed as appropriate at a reduced dose depending on the initial severity of the adverse reaction. For patients with chronic phase CML who received 100 mg once daily, dose reduction to 80 mg once daily with further reduction from 80 mg once daily to 50 mg once daily, if needed, is recommended. For patients with advanced phase CML or Ph+ ALL who received 140 mg once daily, dose reduction to 100 mg once daily with further reduction from 100 mg once daily to 50 mg once daily, if needed, is recommended. In CML-CP paediatric patients with non-haematologic adverse reactions, the dose reduction recommendations for haematologic adverse reactions that are described above should be followed. In Ph+ ALL paediatric patients with non-haematologic adverse reactions, if needed, one level of dose reduction should be followed, according to the dose reduction recommendations for haematologic adverse reactions that are described above.

Pleural effusion

If a pleural effusion is diagnosed, dasatinib should be interrupted until patient is examined, asymptomatic or has returned to baseline. If the episode does not improve within approximately one week, a course of diuretics or corticosteroids or both concurrently should be considered (see sections 4.4 and 4.8). Following resolution of the first episode, reintroduction of dasatinib at the same dose level should be considered. Following resolution of a subsequent episode, dasatinib at one dose level reduction should be reintroduced. Following resolution of a severe (grade 3 or 4) episode, treatment can be resumed as appropriate at a reduced dose depending on the initial severity of the adverse reaction.

Dose reduction for concomitant use of strong CYP3A4 inhibitors

The concomitant use of strong CYP3A4 inhibitors and grapefruit juice with dasatinib should be avoided (see section 4.5). If possible, an alternative concomitant medication with no or minimal enzyme inhibition potential should be selected. If dasatinib must be administered with a strong CYP3A4 inhibitor, consider a dose decrease to:

- 40 mg daily for patients taking dasatinib 140 mg tablet daily.
- 20 mg daily for patients taking dasatinib 100 mg tablet daily.
- 20 mg daily for patients taking dasatinib 70 mg tablet daily.

For patients taking dasatinib 60 mg or 40 mg daily, consider interrupting the dose of dasatinib until the CYP3A4 inhibitor is discontinued, or switching to a lower dose with the powder for oral suspension formulation (see Summary of Product Characteristics for Dasatinib powder for oral suspension). Allow a washout period of approximately 1 week after the inhibitor is stopped before reinitiating dasatinib.

These reduced doses of dasatinib are predicted to adjust the area under the curve (AUC) to the range observed without CYP3A4 inhibitors; however, clinical data are not available with these dose adjustments in patients receiving strong CYP3A4 inhibitors. If dasatinib is not tolerated after dose reduction, either discontinue the strong CYP3A4 inhibitor or interrupt dasatinib until the inhibitor is discontinued. Allow a washout period of approximately 1 week after the inhibitor is stopped before the dasatinib dose is increased.

Special populations

Elderly

No clinically relevant age-related pharmacokinetic differences have been observed in these patients. No specific dose recommendation is necessary in elderly.

Hepatic impairment

Patients with mild, moderate or severe hepatic impairment may receive the recommended starting dose. However, Dasatinib should be used with caution in patients with hepatic impairment (see section 5.2).

Renal impairment

No clinical studies were conducted with dasatinib in patients with decreased renal function (the study in patients with newly diagnosed chronic phase CML excluded patients with serum creatinine concentration > 3 times the upper limit of the normal range, and studies in patients with chronic phase CML with resistance or intolerance to prior imatinib therapy excluded patients with serum creatinine concentration > 1.5 times the upper limit of the normal range). Since the renal clearance of dasatinib and its metabolites is < 4%, a decrease in total body clearance is not expected in patients with renal insufficiency.

Method of administration

Dasatinib must be administered orally.

The film-coated tablets must not be crushed, cut or chewed in order to maintain dosing consistency and minimise the risk of dermal exposure; they must be swallowed whole. Film-coated tablets should not be dispersed as the exposure in patients receiving a dispersed tablet is lower than in those swallowing a whole tablet. Dasatinib powder for oral suspension is also available for paediatric Ph+ CML-CP and Ph+ ALL patients, and adult CML-CP patients, who cannot swallow tablets.

Dasatinib can be taken with or without a meal and should be taken consistently either in the morning or in the evening (see section 5.2). Dasatinib should not be taken with grapefruit or grapefruit juice (see section 4.5).

4.3 Contraindications

Hypersensitivity to the active substance or to any of the excipients listed in section 6.1.

4.4 Special warnings and precautions for use

Clinically relevant interactions

Dasatinib is a substrate and an inhibitor of cytochrome P450 (CYP) 3A4. Therefore, there is a potential for interaction with other concomitantly administered medicinal products that are metabolised primarily by or modulate the activity of CYP3A4 (see section 4.5).

Concomitant use of dasatinib and medicinal products or substances that potently inhibit CYP3A4 (e.g. ketoconazole, itraconazole, erythromycin, clarithromycin, ritonavir, telithromycin, grapefruit juice) may increase exposure to dasatinib. Therefore, in patients receiving dasatinib, coadministration of a potent CYP3A4 inhibitor is not recommended (see section 4.5).

Concomitant use of dasatinib and medicinal products that induce CYP3A4 (e.g. dexamethasone, phenytoin, carbamazepine, rifampicin, phenobarbital or herbal preparations containing *Hypericum perforatum*, also known as St. John's Wort) may substantially reduce exposure to dasatinib, potentially increasing the risk of therapeutic failure. Therefore, in patients receiving dasatinib, coadministration of alternative medicinal products with less potential for CYP3A4 induction should be selected (see section 4.5).

Concomitant use of dasatinib and a CYP3A4 substrate may increase exposure to the CYP3A4 substrate. Therefore, caution is warranted when dasatinib is coadministered with CYP3A4 substrates of narrow therapeutic index, such as astemizole, terfenadine, cisapride, pimozide, quinidine, bepridil or ergot alkaloids (ergotamine, dihydroergotamine) (see section 4.5).

The concomitant use of dasatinib and a histamine-2 (H₂) antagonist (e.g. famotidine), proton pump inhibitor (e.g. omeprazole), or aluminium hydroxide/magnesium hydroxide may reduce the exposure to dasatinib. Thus, H₂ antagonists and proton pump inhibitors are not recommended

and aluminium hydroxide/magnesium hydroxide products should be administered up to 2 hours prior to, or 2 hours following the administration of dasatinib (see section 4.5).

Special populations

Based on the findings from a single-dose pharmacokinetic study, patients with mild, moderate or severe hepatic impairment may receive the recommended starting dose (see section 5.2). Due to the limitations of this clinical study, caution is recommended when administering dasatinib to patients with hepatic impairment.

Important adverse reactions

Myelosuppression

Treatment with dasatinib is associated with anaemia, neutropaenia and thrombocytopaenia. Their occurrence is earlier and more frequent in patients with advanced phase CML or Ph+ ALL than in chronic phase CML. In adult patients with advanced phase CML or Ph+ ALL treated with dasatinib as monotherapy, complete blood counts (CBCs) should be performed weekly for the first 2 months, and then monthly thereafter, or as clinically indicated. In adult and paediatric patients with chronic phase CML, complete blood counts should be performed every 2 weeks for 12 weeks, then every 3 months thereafter or as clinically indicated. In paediatric patients with Ph+ ALL treated with dasatinib in combination with chemotherapy, CBCs should be performed prior to the start of each block of chemotherapy and as clinically indicated. During the consolidation blocks of chemotherapy, CBCs should be performed every 2 days until recovery (see sections 4.2 and 4.8). Myelosuppression is generally reversible and usually managed by withholding dasatinib temporarily or by dose reduction.

Bleeding

In patients with chronic phase CML (n=548), 5 patients (1%) receiving dasatinib had grade 3 or 4 haemorrhage. In clinical studies in patients with advanced phase CML receiving the recommended dose of dasatinib (n=304), severe central nervous system (CNS) haemorrhage occurred in 1% of patients. One case was fatal and was associated with Common Toxicity Criteria (CTC) grade 4 thrombocytopaenia. Grade 3 or 4 gastrointestinal haemorrhage occurred in 6% of patients with advanced phase CML and generally required treatment interruptions and transfusions. Other grade 3 or 4 haemorrhage occurred in 2% of patients with advanced phase CML. Most bleeding related adverse reactions in these patients were typically associated with grade 3 or 4 thrombocytopaenia (see section 4.8). Additionally, *in vitro* and *in vivo* platelet assays suggest that dasatinib treatment reversibly affects platelet activation.

Caution should be exercised if patients are required to take medicinal products that inhibit platelet function or anticoagulants.

Fluid retention

Dasatinib is associated with fluid retention. In the Phase III clinical study in patients with newly diagnosed chronic phase CML, grade 3 or 4 fluid retention was reported in 13 patients (5%) in the dasatinib-treatment group and in 2 patients (1%) in the imatinib-treatment group after a minimum of 60 months follow-up (see section 4.8). In all dasatinib treated patients with chronic phase CML, severe fluid retention occurred in 32 patients (6%) receiving dasatinib at the recommended dose (n=548). In clinical studies in patients with advanced phase CML or Ph+ALL receiving dasatinib at the recommended dose (n=304), grade 3 or 4 fluid retention was reported in 8% of patients, including grade 3 or 4 pleural and pericardial effusion reported in 7% and 1% of patients, respectively. In these patients grade 3 or 4 pulmonary oedema and pulmonary hypertension were each reported in 1% of patients.

Patients who develop symptoms suggestive of pleural effusion such as dyspnoea or dry cough should be evaluated by chest X-ray. Grade 3 or 4 pleural effusion may require thoracocentesis and oxygen therapy. Fluid retention adverse reactions were typically managed by supportive care measures that include diuretics and short courses of steroids (see sections 4.2 and 4.8). Patients aged 65 years and older are more likely than younger patients to experience pleural effusion, dyspnoea, cough, pericardial effusion and congestive heart failure, and should be monitored closely. Case of chylothorax have also been reported in patients presenting with pleural effusion (see section 4.8).

<u>Pulmonary arterial hypertension (PAH)</u>

PAH (pre-capillary pulmonary arterial hypertension confirmed by right heart catheterization) has been reported in association with dasatinib treatment (see section 4.8). In these cases, PAH was reported after initiation of dasatinib therapy, including after more than one year of treatment.

Patients should be evaluated for signs and symptoms of underlying cardiopulmonary disease prior to initiating dasatinib therapy. An echocardiography should be performed at treatment initiation in every patient presenting symptoms of cardiac disease and considered in patients with risk factors for cardiac or pulmonary disease. Patients who develop dyspnoea and fatigue after initiation of therapy should be evaluated for common etiologies including pleural effusion, pulmonary oedema, anaemia, or lung infiltration. In accordance with recommendations for management of non-haematologic adverse reactions (see section 4.2) the dose of dasatinib should be reduced or therapy interrupted during this evaluation. If no explanation is found, or if there is no improvement with dose reduction or interruption, the diagnosis of PAH should be considered. The diagnostic approach should follow standard practice guidelines. If PAH is confirmed, dasatinib should be permanently discontinued. Follow up should be performed according to standard practice guidelines. Improvements in haemodynamic and clinical parameters have been observed in dasatinib-treated patients with PAH following cessation of dasatinib therapy.

QT Prolongation

In vitro data suggest that dasatinib has the potential to prolong cardiac ventricular repolarisation (QT Interval) (see section 5.3). In 258 dasatinib-treated patients and 258 imatinib-treated patients with a minimum of 60 months follow-up in the Phase III study in newly diagnosed chronic phase CML, 1 patient (< 1%) in each group had QTc prolongation reported as an adverse reaction. The median changes in QTcF from baseline were 3.0 msec in dasatinib-treated patients compared to 8.2 msec in imatinib-treated patients. One patient (< 1%) in each group experienced a QTcF > 500 msec. In 865 patients with leukaemia treated with dasatinib in Phase II clinical studies, the mean changes from baseline in QTc interval using Fridericia's method (QTcF) were 4 - 6 msec; the upper 95% confidence intervals for all mean changes from baseline were < 7 msec (see section 4.8).

Of the 2,182 patients with resistance or intolerance to prior imatinib therapy who received dasatinib in clinical studies, 15 (1%) had QTc prolongation reported as an adverse reaction. Twenty-one of these patients (1%) experienced a QTcF > 500 msec.

Dasatinib should be administered with caution to patients who have or may develop prolongation of QTc. These include patients with hypokalaemia or hypomagnesaemia, patients with congenital long QT syndrome, patients taking anti-arrhythmic medicinal products or other medicinal products which lead to QT prolongation, and cumulative high dose anthracycline therapy. Hypokalaemia or hypomagnesaemia should be corrected prior to dasatinib administration.

Cardiac adverse reactions

Dasatinib was studied in a randomised clinical study of 519 patients with newly diagnosed CML in chronic phase which included patients with prior cardiac disease. The cardiac adverse reactions of congestive heart failure/cardiac dysfunction, pericardial effusion, arrhythmias, palpitations, QT prolongation and myocardial infarction (including fatal) were reported in patients taking dasatinib. Cardiac adverse reactions were more frequent in patients with risk factors or a history of cardiac disease. Patients with risk factors (e.g. hypertension, hyperlipidaemia, diabetes) or a history of cardiac disease (e.g. prior percutaneous coronary intervention, documented coronary artery disease) should be monitored carefully for clinical signs or symptoms consistent with cardiac dysfunction such as chest pain, shortness of breath, and diaphoresis.

If these clinical signs or symptoms develop, physicians are advised to interrupt dasatinib administration and consider the need for alternative CML-specific treatment. After resolution, a functional assessment should be performed prior to resuming treatment with dasatinib. Dasatinib may be resumed at the original dose for mild/moderate adverse reactions (\leq grade 2) and resumed at a dose level reduction for severe adverse reactions (\geq grade 3) (see section 4.2). Patients continuing treatment should be monitored periodically.

Patients with uncontrolled or significant cardiovascular disease were not included in the clinical studies.

Thrombotic microangiopathy (TMA)

BCR-ABL tyrosine kinase inhibitors have been associated with thrombotic microangiopathy (TMA), including individual case reports for dasatinib (see section 4.8). If laboratory or clinical findings associated with TMA occur in a patient receiving dasatinib, treatment with dasatinib should be discontinued and thorough evaluation for TMA, including ADAMTS13 activity and anti-ADAMTS13-antibody determination, should be completed. If anti-ADAMTS13-antibody is elevated in conjunction with low ADAMTS13 activity, treatment with dasatinib should not be resumed.

<u>Hepatitis B reactivation</u>

Reactivation of hepatitis B in patients who are chronic carriers of this virus has occurred after these patients received BCR-ABL tyrosine kinase inhibitors. Some cases resulted in acute hepatic failure or fulminant hepatitis leading to liver transplantation or a fatal outcome.

Patients should be tested for HBV infection before initiating treatment with dasatinib. Experts in liver disease and in the treatment of hepatitis B should be consulted before treatment is initiated in patients with positive hepatitis B serology (including those with active disease) and for patients who test positive for HBV infection during treatment. Carriers of HBV who require treatment with dasatinib should be closely monitored for signs and symptoms of active HBV infection throughout therapy and for several months following termination of therapy (see section 4.8).

Effects on growth and development in paediatric patients

In paediatric trials of dasatinib in imatinib-resistant/intolerant Ph+ CML-CP paediatric patients and treatment-naive Ph+ CML-CP paediatric patients after at least 2 years of treatment, treatment-related adverse events associated with bone growth and development were reported in 6 (4.6%) patients, one of which was severe in intensity (Growth Retardation Grade 3). These 6 cases included cases of epiphyses delayed fusion, osteopaenia, growth retardation, and gynecomastia (see section 5.1). These results are difficult to interpret in the context of chronic diseases such as CML, and require long-term follow-up.

In paediatric trials of dasatinib in combination with chemotherapy in newly diagnosed Ph+ ALL paediatric patients after a maximum of 2 years of treatment, treatment-related adverse events associated with bone growth and development were reported in 1 (0.6%) patient. This case was a Grade 1 osteopenia.

Growth retardation has been observed in paediatric patients treated with dasatinib in clinical trials (see section 4.8). After a maximum of 2 years of treatment, a downward trend in expected

height has been observed, at the same degree as observed with the use of chemotherapy alone, without impacting expected weight and BMI and no association with hormones abnormalities or other laboratory parameters. Monitoring of bone growth and development in paediatric patients is recommended.

Excipients

Lactose

This medicinal product contains lactose monohydrate. Patients with rare hereditary problems of galactose intolerance, total lactase deficiency or glucose-galactose malabsorption should not take this medicinal product.

4.5 Interaction with other medicinal products and other forms of interaction

Active substances that may increase dasatinib plasma concentrations

In vitro studies indicate that dasatinib is a CYP3A4 substrate. Concomitant use of dasatinib and medicinal products or substances which potently inhibit CYP3A4 (e.g. ketoconazole, itraconazole, erythromycin, clarithromycin, ritonavir, telithromycin, grapefruit juice) may increase exposure to dasatinib. Therefore, in patients receiving dasatinib, systemic administration of a potent CYP3A4 inhibitor is not recommended (see section 4.2).

At clinically relevant concentrations, binding of dasatinib to plasma proteins is approximately 96% on the basis of *in vitro* experiments. No studies have been performed to evaluate dasatinib interaction with other protein-bound medicinal products. The potential for displacement and its clinical relevance are unknown.

Active substances that may decrease dasatinib plasma concentrations

When dasatinib was administered following 8 daily evening administrations of 600 mg rifampicin, a potent CYP3A4 inducer, the AUC of dasatinib was decreased by 82%. Other medicinal products that induce CYP3A4 activity (e.g. dexamethasone, phenytoin, carbamazepine, phenobarbital or herbal preparations containing *Hypericum perforatum*, also known as St. John's Wort) may also increase metabolism and decrease dasatinib plasma concentrations. Therefore, concomitant use of potent CYP3A4 inducers with dasatinib is not recommended. In patients in whom rifampicin or other CYP3A4 inducers are indicated, alternative medicinal products with less enzyme induction potential should be used. Concomitant use of dexamethasone, a weak CYP3A4 inducer, with dasatinib is allowed; dasatinib AUC is predicted to decrease approximately 25% with concomitant use of dexamethasone, which is not likely to be clinically meaningful.

Histamine-2 antagonists and proton pump inhibitors

Long-term suppression of gastric acid secretion by H_2 antagonists or proton pump inhibitors (e.g. famotidine and omeprazole) is likely to reduce dasatinib exposure. In a single-dose study in healthy subjects, the administration of famotidine 10 hours prior to a single dose of dasatinib reduced dasatinib exposure by 61%. In a study of 14 healthy subjects, administration of a single 100-mg dose of dasatinib 22 hours following a 4-day, 40-mg omeprazole dose at steady state reduced the AUC of dasatinib by 43% and the C_{max} of dasatinib by 42%. The use of antacids should be considered in place of H_2 antagonists or proton pump inhibitors in patients receiving dasatinib therapy (see section 4.4).

Antacids

Non-clinical data demonstrate that the solubility of dasatinib is pH-dependent. In healthy subjects, the concomitant use of aluminium hydroxide/magnesium hydroxide antacids with dasatinib reduced the AUC of a single dose of dasatinib by 55% and the C_{max} by 58%. However, when antacids were administered 2 hours prior to a single dose of dasatinib, no relevant changes in dasatinib concentration or exposure were observed. Thus, antacids may be administered up to 2 hours prior to or 2 hours following dasatinib (see section 4.4).

Active substances that may have their plasma concentrations altered by dasatinib

Concomitant use of dasatinib and a CYP3A4 substrate may increase exposure to the CYP3A4 substrate. In a study in healthy subjects, a single 100 mg dose of dasatinib increased AUC and C_{max} exposure to simvastatin, a known CYP3A4 substrate, by 20 and 37% respectively. It cannot be excluded that the effect is larger after multiple doses of dasatinib. Therefore, CYP3A4 substrates known to have a narrow therapeutic index (e.g. astemizole, terfenadine, cisapride, pimozide, quinidine, bepridil or ergot alkaloids [ergotamine, dihydroergotamine]) should be administered with caution in patients receiving dasatinib (see section 4.4).

In vitro data indicate a potential risk for interaction with CYP2C8 substrates, such as glitazones.

Paediatric population

Interaction studies have only been performed in adults.

4.6 Fertility, pregnancy and lactation

Women of childbearing potential/contraception in males and females

Both sexually active men and women of childbearing potential should use effective methods of contraception during treatment.

Pregnancy

Based on human experience, dasatinib is suspected to cause congenital malformations including neural tube defects, and harmful pharmacological effects on the foetus when administered during pregnancy.

Studies in animals have shown reproductive toxicity (see section 5.3).

Dasatinib should not be used during pregnancy unless the clinical condition of the woman requires treatment with dasatinib. If dasatinib is used during pregnancy, the patient must be informed of the potential risk to the foetus.

Breast-feeding

There is insufficient/limited information on the excretion of dasatinib in human or animal breast milk. Physico-chemical and available pharmacodynamic/toxicological data on dasatinib point to excretion in breast milk and a risk to the suckling child cannot be excluded.

Breast-feeding should be stopped during treatment with dasatinib.

<u>Fertility</u>

In animal studies, the fertility of male and female rats was not affected by treatment with dasatinib (see section 5.3). Physicians and other healthcare providers should counsel male patients of appropriate age about possible effects of dasatinib on fertility, and this counseling may include consideration of semen deposition.

4.7 Effects on ability to drive and use machines

Dasatinib has minor influence on the ability to drive and use machines. Patients should be advised that they may experience adverse reactions such as dizziness or blurred vision during treatment with dasatinib. Therefore, caution should be recommended when driving a car or operating machines.

4.8 Undesirable effects

Summary of the safety profile

The data described below reflect the exposure to dasatinib as single-agent therapy at all doses tested in clinical studies (N=2,900), including 324 adult patients with newly diagnosed chronic phase CML, 2,388 adult patients with imatinib-resistant or -intolerant chronic or advanced phase CML or Ph+ ALL, and 188 paediatric patients.

In the 2,712 adult patients with either chronic phase CML, advanced phase CML or Ph+ ALL, the median duration of therapy was 19.2 months (range 0 to 93.2 months). In a randomized trial in patients with newly diagnosed chronic phase CML, the median duration of therapy was approximately 60 months. The median duration of therapy in 1,618 adult patients with chronic

phase CML was 29 months (range 0 to 92.9 months). The median duration of therapy in 1,094 adult patients with advanced phase CML or Ph+ ALL was 6.2 months (range 0 to 93.2 months). Among 188 patients in paediatric studies, the median duration of therapy was 26.3 months (range 0 to 99.6 months). In the subset of 130 chronic phase CML dasatinib-treated paediatric patients, the median duration of therapy was 42.3 months (range 0.1 to 99.6 months).

The majority of dasatinib-treated patients experienced adverse reactions at some time. In the overall population of 2,712 dasatinib-treated adult subjects, 520 (19%) experienced adverse reactions leading to treatment discontinuation.

The overall safety profile of dasatinib in the paediatric Ph+ CML-CP population was similar to that of the adult population, regardless of formulation, with the exception of no reported pericardial effusion, pleural effusion, pulmonary oedema, or pulmonary hypertension in the paediatric population. Of the 130 dasatinib-treated paediatric subjects with CML-CP, 2 (1.5%) experienced adverse reactions leading to treatment discontinuation.

Tabulated list of adverse reactions

The following adverse reactions, excluding laboratory abnormalities, were reported in patients treated with dasatinib used as single-agent therapy in clinical studies and post-marketing experience (Table 5). These reactions are presented by system organ class and by frequency. Frequencies are defined as: very common ($\geq 1/10$); common ($\geq 1/100$ to < 1/10); uncommon ($\geq 1/1,000$ to < 1/1,000); rare ($\geq 1/10,000$ to < 1/1,000); not known (cannot be estimated from available post-marketing data).

Within each frequency grouping, adverse reactions are presented in order of decreasing seriousness.

Table 5: Tabulated summary of adverse reactions			
Infections and infestations			
Very common	infection (including bacterial, viral, fungal, non-specified)		
Common	pneumonia (including bacterial, viral, and fungal), upper respiratory tract infection/inflammation, herpes virus infection (including cytomegalovirus - CMV), enterocolitis infection, sepsis (including uncommon cases with fatal outcomes)		
Not known	hepatitis B reactivation		
Blood and lymph	Blood and lymphatic system disorders		
Very Common	myelosuppression (including anaemia, neutropaenia, thrombocytopaenia)		
Common	febrile neutropaenia		
Uncommon	lymphadenopathy, lymphopaenia		
Rare	aplasia pure red cell		
Immune system	Immune system disorders		
Uncommon	hypersensitivity (including erythema nodosum)		

Rare	anaphylactic shock
Endocrine disord	lers
Uncommon	hypothyroidism
Rare	hyperthyroidism, thyroiditis
Metabolism and	nutrition disorders
Common	appetite disturbances ^a , hyperuricaemia
Uncommon	tumour lysis syndrome, dehydration, hypoalbuminemia, hypercholesterolemia
Rare	diabetes mellitus
Psychiatric disord	ders
Common	depression, insomnia
Uncommon	anxiety, confusional state, affect lability, libido decreased
Nervous system d	lisorders
Very Common	headache
Common	neuropathy (including peripheral neuropathy), dizziness, dysgeusia, somnolence
Uncommon	CNS bleeding*b, syncope, tremor, amnesia, balance disorder
Rare	cerebrovascular accident, transient ischaemic attack, convulsion, optic neuritis, VIIth nerve paralysis, dementia, ataxia
Eye disorders	
Common	visual disorder (including visual disturbance, vision blurred, and visual acuity reduced), dry eye
Uncommon	visual impairment, conjunctivitis, photophobia, lacrimation increased
Ear and labyrintl	h disorders
Common	tinnitus
Uncommon	hearing loss, vertigo
Cardiac disorder	
Common	congestive heart failure/cardiac dysfunction*c, pericardial effusion*, arrhythmia (including tachycardia), palpitations
Uncommon	myocardial infarction (including fatal outcome)*, electrocardiogram QT prolonged*, pericarditis, ventricular arrhythmia (including ventricular tachycardia), angina pectoris, cardiomegaly, electrocardiogram T wave abnormal, troponin increased
Rare	cor pulmonale, myocarditis, acute coronary syndrome, cardiac arrest, electrocardiogram PR prolongation, coronary artery disease, pleuropericarditis
Not known	atrial fibrillation/atrial flutter
Vascular disorde	rs
Very Common	haemorrhage*d
Common	hypertension, flushing
Uncommon	hypotension, thrombophlebitis, thrombosis
Rare	deep vein thrombosis, embolism, livedo reticularis

Not known	thrombotic microangiopathy	
Respiratory, tho	racic and mediastinal disorders	
Very Common	pleural effusion*, dyspnoea	
Common	pulmonary oedema*, pulmonary hypertension*, lung infiltration, pneumonitis, cough	
Uncommon	pulmonary arterial hypertension, bronchospasm, asthma, chylothorax*	
Rare	pulmonary embolism, acute respiratory distress syndrome	
Not known	interstitial lung disease	
Gastrointestinal	disorders	
Very Common	diarrhoea, vomiting, nausea, abdominal pain	
Common	gastrointestinal bleeding*, colitis (including neutropaenic colitis), gastritis, mucosal inflammation (including mucositis/stomatitis), dyspepsia, abdominal distension, constipation, oral soft tissue disorder	
Uncommon	pancreatitis (including acute pancreatitis), upper gastrointestinal ulcer, oesophagitis, ascites*, anal fissure, dysphagia, gastroesophageal reflux disease	
Rare	protein-losing gastroenteropathy, ileus, anal fistula	
Not known	fatal gastrointestinal haemorrhage*	
Hepatobiliary di	sorders	
Uncommon	hepatitis, cholecystitis, cholestasis	
Skin and subcut	aneous tissue disorders	
Very Common	skin rash ^e	
Common	alopecia, dermatitis (including eczema), pruritus, acne, dry skin, urticaria, hyperhidrosis	
Uncommon	neutrophilic dermatosis, photosensitivity, pigmentation disorder, panniculitis, skin ulcer, bullous conditions, nail disorder, palmar-plantar erythrodysesthesia syndrome, hair disorder	
Rare	leukocytoclastic vasculitis, skin fibrosis	
Not known	Stevens-Johnson syndrome ^f	
Musculoskeletal	and connective tissue disorders	
Very Common	musculoskeletal pain ^g	
Common	arthralgia, myalgia, muscular weakness, musculoskeletal stiffness, muscle spasm	
Uncommon	rhabdomyolysis, osteonecrosis, muscle inflammation, tendonitis, arthritis	
Rare	epiphyses delayed fusion, ^h growth retardation ^h	
Renal and urina	ry disorders	
Uncommon	renal impairment (including renal failure), urinary frequency, proteinuria	
Not known	nephrotic syndrome	
Pregnancy, puer	perium and perinatal conditions	
Rare	abortion	
Reproductive sys	stem and breast disorders	

Uncommon	gynecomastia, menstrual disorder			
General disorder	General disorders and administration site conditions			
Very Common	peripheral oedema ⁱ , fatigue, pyrexia, face oedema ^j			
Common	asthenia, pain, chest pain, generalised oedema*k, chills			
Uncommon	malaise, other superficial oedema ¹			
Rare	gait disturbance			
Investigations	Investigations			
Common	weight decreased, weight increased			
Uncommon	blood creatine phosphokinase increased, gamma-glutamyltransferase increased			
Injury, poisoning, and procedural complications				
Common	contusion			

^a Includes decreased appetite, early satiety, increased appetite.

^b Includes central nervous system haemorrhage, cerebral haematoma, cerebral haemorrhage, extradural haematoma, haemorrhage intracranial, haemorrhagic stroke, subarachnoid haemorrhage, subdural haematoma, and subdural haemorrhage.

^c Includes brain natriuretic peptide increased, ventricular dysfunction, left ventricular dysfunction, right ventricular dysfunction, cardiac failure, cardiac failure acute, cardiac failure chronic, cardiac failure congestive, cardiomyopathy, congestive cardiomyopathy, diastolic dysfunction, ejection fraction decreased and ventricular failure, left ventricular failure, right ventricular failure, and ventricular hypokinesia.

^d Excludes gastrointestinal bleeding and CNS bleeding; these adverse reactions are reported under the gastrointestinal disorders system organ class and the nervous system disorders system organ class, respectively.

^e Includes drug eruption, erythema, erythema multiforme, erythrosis, exfoliative rash, generalised erythema, genital rash, heat rash, milia, miliaria, pustular psoriaisis, rash, rash erythematous, rash follicular, rash generalised, rash macular, rash maculo-papular, rash papular, rash pruritic, rash pustular, rash vesicular, skin exfoliation, skin irritation, toxic skin eruption, urticaria vesiculosa, and vasculitic rash.

^f In the post-marketing setting, individual cases of Stevens-Johnson syndrome have been reported. It could not be determined whether these mucocutaneous adverse reactions were directly related to dasatinib or to concomitant medicinal product.

^g Musculoskeletal pain reported during or after discontinuing treatment.

^h Frequency reported as common in paediatric studies.

ⁱ Gravitational oedema, localised oedema, oedema peripheral.

- ^j Conjunctival oedema, eye oedema, eye swelling, eyelid oedema, face oedema, lip oedema, macular oedema, oedema mouth, orbital oedema, periorbital oedema, swelling face.
- ^k Fluid overload, fluid retention, gastrointestinal oedema, generalised oedema, peripheral swelling, oedema, oedema due to cardiac disease, perinephric effusion, post procedural oedema, visceral oedema.
- ¹ Genital swelling, incision site oedema, oedema genital, penile oedema, penile swelling, scrotal oedema, skin swelling, testicular swelling, vulvovaginal swelling.
- * For additional details, see section "Description of selected adverse reactions"

<u>Description of selected adverse reactions</u>

<u>Myelosuppression</u>

Treatment with dasatinib is associated with anaemia, neutropaenia and thrombocytopaenia. Their occurrence is earlier and more frequent in patients with advanced phase CML or Ph+ ALL than in chronic phase CML (see section 4.4).

Bleeding

Bleeding drug-related adverse reactions, ranging from petechiae and epistaxis to grade 3 or 4 gastrointestinal haemorrhage and CNS bleeding, were reported in patients taking dasatinib (see section 4.4).

Fluid retention

Miscellaneous adverse reactions such as pleural effusion, ascites, pulmonary oedema and pericardial effusion with or without superficial oedema may be collectively described as "fluid retention". In the newly diagnosed chronic phase CML study after a minimum of 60 months follow-up, dasatinib-related fluid retention adverse reactions included pleural effusion (28%), superficial oedema (14%), pulmonary hypertension (5%), generalised oedema (4%), and pericardial effusion (4%). Congestive heart failure/cardiac dysfunction and pulmonary oedema were reported in < 2% of patients.

The cumulative rate of dasatinib-related pleural effusion (all grades) over time was 10% at 12 months, 14% at 24 months, 19% at 36 months, 24% at 48 months and 28% at 60 months. A total of 46 dasatinib-treated patients had recurrent pleural effusions. Seventeen patients had 2 separate adverse reactions, 6 had 3 adverse reactions, 18 had 4 to 8 adverse reactions and 5 had > 8 episodes of pleural effusions.

The median time to first dasatinib-related grade 1 or 2 pleural effusion was 114 weeks (range: 4 to 299 weeks). Less than 10% of patients with pleural effusion had severe (grade 3 or 4) dasatinib-related pleural effusions. The median time to first occurrence of grade \geq 3 dasatinib-

related pleural effusion was 175 weeks (range: 114 to 274 weeks). The median duration of dasatinib-related pleural effusion (all grades) was 283 days (~40 weeks).

Pleural effusion was usually reversible and managed by interrupting dasatinib treatment and using diuretics or other appropriate supportive care measures (see sections 4.2 and 4.4). Among dasatinib-treated patients with drug-related pleural effusion (n=73), 45 (62%) had dose interruptions and 30 (41%) had dose reductions. Additionally, 34 (47%) received diuretics, 23 (32%) received corticosteroids, and 20 (27%) received both corticosteroids and diuretics. Nine (12%) patients underwent therapeutic thoracentesis.

Six percent of dasatinib-treated patients discontinued treatment due to drug-related pleural effusion.

Pleural effusion did not impair the ability of patients to obtain a response. Among the dasatinib-treated patients with pleural effusion, 96% achieved a cCCyR, 82% achieved a MMR, and 50% achieved a MR4.5 despite dose interruptions or dose adjustment.

See section 4.4 for further information on patients with chronic phase CML and advanced phase CML or Ph+ ALL.

Cases of chylothorax have been reported in patients presenting with pleural effusion. Some cases of chylothorax resolved upon dasatinib discontinuation, interruption, or dose reduction, but most cases also required additional treatment.

<u>Pulmonary arterial hypertension (PAH)</u>

PAH (pre-capillary pulmonary arterial hypertension confirmed by right heart catheterization) has been reported in association with dasatinib exposure. In these cases, PAH was reported after initiation of dasatinib therapy, including after more than one year of treatment. Patients with PAH reported during dasatinib treatment were often taking concomitant medicinal products or had co-morbidities in addition to the underlying malignancy. Improvements in haemodynamic and clinical parameters have been observed in patients with PAH following discontinuation of dasatinib.

QT Prolongation

In the Phase III study in patients with newly diagnosed chronic phase CML, one patient (< 1%) of the dasatinib -treated patients had a QTcF > 500 msec after a minimum of 12 months follow-up (see section 4.4). No additional patients were reported to have QTcF > 500 msec after a minimum of 60 months follow-up.

In 5 Phase II clinical studies in patients with resistance or intolerance to prior imatinib therapy, repeated baseline and on-treatment ECGs were obtained at pre-specified time points and read centrally for 865 patients receiving dasatinib 70 mg twice daily. QT interval was corrected for

heart rate by Fridericia's method. At all post-dose time points on day 8, the mean changes from baseline in QTcF interval were 4 - 6 msec, with associated upper 95% confidence intervals < 7 msec. Of the 2,182 patients with resistance or intolerance to prior imatinib therapy who received dasatinib in clinical studies, 15 (1%) had QTc prolongation reported as an adverse reaction. Twenty-one patients (1%) experienced a QTcF > 500 msec (see section 4.4).

Cardiac adverse reactions

Patients with risk factors or a history of cardiac disease should be monitored carefully for signs or symptoms consistent with cardiac dysfunction and should be evaluated and treated appropriately (see section 4.4).

Hepatitis B reactivation

Hepatitis B reactivation has been reported in association with BCR-ABL TKIs. Some cases resulted in acute hepatic failure or fulminant hepatitis leading to liver transplantation or a fatal outcome (see section 4.4).

In the Phase III dose-optimisation study in patients with chronic phase CML with resistance or intolerance to prior imatinib therapy (median duration of treatment of 30 months), the incidence of pleural effusion and congestive heart failure/cardiac dysfunction was lower in patients treated with dasatinib 100 mg once daily than in those treated with dasatinib 70 mg twice daily. Myelosuppression was also reported less frequently in the 100 mg once daily treatment group (see Laboratory test abnormalities below). The median duration of therapy in the 100 mg once daily group was 37 months (range 1-91 months). Cumulative rates of selected adverse reactions that were reported in the 100 mg once daily recommended starting dose are shown in Table 6a.

Table 6a: Selected adverse reactions reported in a phase 3 dose optimisation study (imatinib						
intolerant or resistant chro	intolerant or resistant chronic phase CML) ^a					
	Minimum	of 2 years	Minimum of 5 years		Minimum of 7 years	
	follo	w up	follow up		follow up	
	All grades	Grade 3/4	All grades	Grade 3/4	All grades	Grade 3/4
Preferred term	Percent (%) of patients					
Diarrhoea	27	2	28	2	28	2
Fluid retention	34	4	42	6	48	7
Superficial oedema	18	0	21	0	22	0
Pleural effusion	18	2	24	4	28	5
Generalised oedema	3	0	4	0	4	0
Pericardial effusion	2	1	2	1	3	1
Pulmonary hypertension	0	0	0	0	2	1
Haemorrhage	11	1	11	1	12	1
Gastrointestinal bleeding	2	1	2	1	2	1

^a Phase 3 dose optimisation study results reported in recommended starting dose of 100 mg once daily (n=165) population

In the Phase III dose-optimisation study in patients with advanced phase CML and Ph+ ALL, the median duration of treatment was 14 months for accelerated phase CML, 3 months for myeloid blast CML, 4 months for lymphoid blast CML and 3 months for Ph+ ALL. Selected adverse reactions that were reported in the recommended starting dose of 140 mg once daily are shown in Table 6b. A 70 mg twice daily regimen was also studied. The 140 mg once daily regimen showed a comparable efficacy profile to the 70 mg twice daily regimen but a more favourable safety profile.

	140 mg once daily n = 304		
	All Grade	Grade 3/4	
Preferred term	Percent (%) of patients	
Diarrhoea	28	3	
Fluid retention	33	7	
Superficial oedema	15	< 1	
Pleural effusion	20	6	
Generalised oedema	2	0	
Congestive heart failure /cardiac dysfunction ^b	1	0	
Pericardial effusion	2	1	
Pulmonary hypertension	1	1	
Haemorrhage	23	8	
Gastrointestinal bleeding	8	6	

^a Phase 3 dose optimisation study results reported at the recommended starting dose of 140 mg once daily (n=304) population at 2 year final study follow up.

In addition, there were two studies in a total of 161 paediatric patients with Ph+ ALL in which dasatinib was administered in combination with chemotherapy. In the pivotal study, 106 paediatric patients received dasatinib in combination with chemotherapy on a continuous dosing regimen. In a supportive study, of 55 paediatric patients, 35 received dasatinib in combination with chemotherapy on a discontinuous dosing regimen (two weeks on treatment followed by one to two weeks off) and 20 received dasatinib in combination with chemotherapy on a continuous

^b Includes ventricular dysfunction, cardiac failure, cardiac failure congestive, cardiomyopathy, congestive cardiomyopathy, diastolic dysfunction, ejection fraction decreased, and ventricular failure.

dosing regimen. Among the 126 Ph+ ALL paediatric patients treated with dasatinib on a continuous dosing regimen, the median duration of therapy was 23.6 months (range 1.4 to 33 months).

Of the 126 Ph+ ALL paediatric patients on a continuous dosing regimen, 2 (1.6%) experienced adverse reactions leading to treatment discontinuation. Adverse reactions reported in these two paediatric studies at a frequency of \geq 10% in patients on a continuous dosing regimen are shown in Table 7. Of note, pleural effusion was reported in 7 (5.6%) patients in this group, and is therefore not included in the table.

Table 7: Adverse reactions reported in ≥10% of paediatric patients with Ph+ ALL treated with dasatinib on a continuous dosing regimen in combination with chemotherapy (N=126)^a

	Percent (%) of patients			
Adverse reaction	All Grade	Grade 3/4		
Febrile neutropaenia	27.0	26.2		
Nausea	20.6	5.6		
Vomiting	20.6	4.8		
Abdominal pain	14.3	3.2		
Diarrhoea	12.7	4.8		
Pyrexia	12.7	5.6		
Headache	11.1	4.8		
Decreased appetite	10.3	4.8		
Fatigue	10.3	0		

^a In the pivotal study, among 106 total patients, 24 patients received the powder for oral suspension at least once, 8 of whom received the powder for oral suspension formulation exclusively.

<u>Laboratory test abnormalities</u>

Haematology

In the Phase III newly diagnosed chronic phase CML study, the following grade 3 or 4 laboratory abnormalities were reported after a minimum of 12 months follow-up in patients taking dasatinib: neutropaenia (21%), thrombocytopaenia (19%), and anaemia (10%). After a minimum of 60 months follow-up, the cumulative rates of neutropaenia, thrombocytopaenia, and anaemia were 29%, 22% and 13%, respectively.

In dasatinib-treated patients with newly diagnosed chronic phase CML who experienced grade 3 or 4 myelosuppression, recovery generally occurred following brief dose interruptions and/or reductions and permanent discontinuation of treatment occurred in 1.6% of patients after a

minimum of 12 months follow-up. After a minimum of 60 months follow-up the cumulative rate of permanent discontinuation due to grade 3 or 4 myelosuppression was 2.3%.

In patients with CML with resistance or intolerance to prior imatinib therapy, cytopaenias (thrombocytopaenia, neutropaenia, and anaemia) were a consistent finding. However, the occurrence of cytopaenias was also clearly dependent on the stage of the disease. The frequency of grade 3 and 4 haematological abnormalities is presented in Table 8.

Table 8: CTC grades 3/4 haematological laboratory abnormalities in clinical studies in patients with resistance or intolerance to prior imatinib therapy^a

	Chronic phase (n= 165) ^b	Accelerated phase (n= 157) ^c	Myeloid blast phase (n= 74) ^c	Lymphoid blast phase and Ph+ ALL (n= 168) ^c
	Percent (%) of patients			
Haematology parameters				
Neutropaenia	36	58	77	76
Thrombocytopaenia	23	63	78	74
Anaemia	13	47	74	44

^a Phase 3 dose optimisation study results reported at 2 year study follow up.

CTC grades: neutropaenia (Grade $3 \ge 0.5 - < 1.0 \times 10^9 / l$, Grade $4 < 0.5 \times 10^9 / l$); thrombocytopaenia (Grade $3 \ge 25 - < 50 \times 10^9 / l$, Grade $4 < 25 \times 10^9 / l$); anaemia (haemoglobin Grade $3 \ge 65 - < 80$ g/l, Grade 4 < 65 g/l).

Cumulative grade 3 or 4 cytopaenias among patients treated with 100 mg once daily were similar at 2 and 5 years including: neutropaenia (35% vs. 36%), thrombocytopaenia (23% vs. 24%) and anaemia (13% vs. 13%).

In patients who experienced grade 3 or 4 myelosuppression, recovery generally occurred following brief dose interruptions and/or reductions and permanent discontinuation of treatment occurred in 5% of patients. Most patients continued treatment without further evidence of myelosuppression.

Biochemistry

In the newly diagnosed chronic phase CML study, grade 3 or 4 hypophosphataemia was reported in 4% of dasatinib-treated patients, and grade 3 or 4 elevations of transaminases, creatinine, and bilirubin were reported in $\leq 1\%$ of patients after a minimum of 12 months follow-up. After a minimum of 60 months follow-up the cumulative rate of grade 3 or 4 hypophosphataemia was

^b CA180-034 study results in recommended starting dose of 100 mg once daily.

^c CA180-035 study results in recommended starting dose of 140 mg once daily.

7%, grade 3 or 4 elevations of creatinine and bilirubin was 1% and grade 3 or 4 elevations of transaminases remained 1%. There were no discontinuations of dasatinib therapy due to these biochemical laboratory parameters.

2 year follow-up

Grade 3 or 4 elevations of transaminases or bilirubin were reported in 1% of patients with chronic phase CML (resistant or intolerant to imatinib), but elevations were reported with an increased frequency of 1 to 7% of patients with advanced phase CML and Ph+ ALL. It was usually managed with dose reduction or interruption. In the Phase III dose-optimisation study in chronic phase CML, grade 3 or 4 elevations of transaminases or bilirubin were reported in \leq 1% of patients with similar low incidence in the four treatment groups. In the Phase III dose-optimisation study in advanced phase CML and Ph+ALL, grade 3 or 4 elevations of transaminases or bilirubin were reported in 1% to 5% of patients across treatment groups.

Approximately 5% of the dasatinib-treated patients who had normal baseline levels experienced grade 3 or 4 transient hypocalcaemia at some time during the course of the study. In general, there was no association of decreased calcium with clinical symptoms. Patients developing grade 3 or 4 hypocalcaemia often had recovery with oral calcium supplementation. Grade 3 or 4 hypocalcaemia, hypokalaemia, and hypophosphataemia were reported in patients with all phases of CML but were reported with an increased frequency in patients with myeloid or lymphoid blast phase CML and Ph+ ALL. Grade 3 or 4 elevations in creatinine were reported in < 1% of patients with chronic phase CML and were reported with an increased frequency of 1 to 4% of patients with advanced phase CML.

Paediatric population

The safety profile of dasatinib administered as single-agent therapy in paediatric patients with Ph+ CML-CP was comparable to the safety profile in adults. The safety profile of dasatinib administered in combination with chemotherapy in paediatric patients with Ph+ ALL was consistent with the known safety profile of dasatinib in adults and the expected effects of chemotherapy, with the exception of a lower pleural effusion rate in paediatric patients as compared to adults.

In the paediatric CML studies, the rates of laboratory abnormalities were consistent with the known profile for laboratory parameters in adults.

In the paediatric ALL studies, the rates of laboratory abnormalities were consistent with the known profile for laboratory parameters in adults, within the context of an acute leukaemia patient receiving a background chemotherapy regimen.

Special population

While the safety profile of dasatinib in elderly was similar to that in the younger population, patients aged 65 years and older are more likely to experience the commonly reported adverse reactions such as fatigue, pleural effusion, dyspnoea, cough, lower gastrointestinal haemorrhage, and appetite disturbance and more likely to experience less frequently reported adverse reactions such as abdominal distention, dizziness, pericardial effusion, congestive heart failure, and weight decrease and should be monitored closely (see section 4.4).

Reporting of suspected adverse reactions

Reporting suspected adverse reactions after authorisation of the medicinal product is important. It allows continued monitoring of the benefit/risk balance of the medicinal product. Healthcare professionals are asked to report any suspected adverse reactions via the Thai Health Product Pharmacovigilance Center at: https://hpvcth.fda.moph.go.th/

4.9 Overdose

Experience with overdose of dasatinib in clinical studies is limited to isolated cases. The highest overdose of 280 mg per day for one week was reported in two patients and both developed a significant decrease in platelet counts. Since dasatinib is associated with grade 3 or 4 myelosuppression (see section 4.4), patients who ingest more than the recommended dose should be closely monitored for myelosuppression and given appropriate supportive treatment.

5. Pharmacological properties

5.1 Pharmacodynamic properties

Pharmacotherapeutic group: antineoplastic agents, protein kinase inhibitors, ATC code: L01EA02

Pharmacodynamics

Dasatinib inhibits the activity of the BCR-ABL kinase and SRC family kinases along with a number of other selected oncogenic kinases including c-KIT, ephrin (EPH) receptor kinases, and PDGF β receptor. Dasatinib is a potent, subnanomolar inhibitor of the BCR-ABL kinase with potency at concentration of 0.6-0.8 nM. It binds to both the inactive and active conformations of the BCR-ABL enzyme.

Mechanism of action

In vitro, dasatinib is active in leukaemic cell lines representing variants of imatinib-sensitive and resistant disease. These non-clinical studies show that dasatinib can overcome imatinib resistance resulting from BCR-ABL overexpression, BCR-ABL kinase domain mutations, activation of alternate signalling pathways involving the SRC family kinases (LYN, HCK), and multidrug resistance gene overexpression. Additionally, dasatinib inhibits SRC family kinases at subnanomolar concentrations.

In vivo, in separate experiments using murine models of CML, dasatinib prevented the progression of chronic CML to blast phase and prolonged the survival of mice bearing patient-derived CML cell lines grown at various sites, including the central nervous system.

Clinical efficacy and safety

In the Phase I study, haematologic and cytogenetic responses were observed in all phases of CML and in Ph+ ALL in the first 84 patients treated and followed for up to 27 months. Responses were durable across all phases of CML and Ph+ ALL.

Four single-arm, uncontrolled, open-label Phase II clinical studies were conducted to determine the safety and efficacy of dasatinib in patients with CML in chronic, accelerated, or myeloid blast phase, who were either resistant or intolerant to imatinib. One randomised non-comparative study was conducted in chronic phase patients who failed initial treatment with 400 or 600 mg imatinib. The starting dose was 70 mg dasatinib twice daily. Dose modifications were allowed for improving activity or management of toxicity (see section 4.2).

Two randomised, open-label Phase III studies were conducted to evaluate the efficacy of dasatinib administered once daily compared with dasatinib administered twice daily. In addition, one open-label, randomised, comparative Phase III study was conducted in adult patients with newly diagnosed chronic phase CML.

The efficacy of dasatinib is based on haematological and cytogenetic response rates.

Durability of response and estimated survival rates provide additional evidence of dasatinib clinical benefit.

A total of 2,712 patients were evaluated in clinical studies; of these 23% were \geq 65 years of age and 5% were \geq 75 years of age.

Chronic phase CML - Newly diagnosed

An international open-label, multicentre, randomised, comparative Phase III study was conducted in adult patients with newly diagnosed chronic phase CML. Patients were randomised to receive either dasatinib 100 mg once daily or imatinib 400 mg once daily. The primary endpoint was the rate of confirmed complete cytogenetic response (cCCyR) within 12 months. Secondary endpoints included time in cCCyR (measure of durability of response), time to cCCyR, major molecular response (MMR) rate, time to MMR, progression free survival (PFS) and overall survival (OS). Other relevant efficacy results included CCyR and complete molecular response (CMR) rates. The study is ongoing.

A total of 519 patients were randomised to a treatment group: 259 to dasatinib and 260 to imatinib. Baseline characteristics were well balanced between the two treatment groups with respect to age (median age was 46 years for the dasatinib group and 49 years for the imatinib

group with 10% and 11% of patients 65 years of age or older, respectively), gender (women 44% and 37%, respectively), and race (Caucasian 51% and 55%; Asian 42% and 37%, respectively). At baseline, the distribution of Hasford Scores was similar in the dasatinib and imatinib treatment groups (low risk: 33% and 34%; intermediate risk 48% and 47%; high risk: 19% and 19%, respectively).

With a minimum of 12 months follow-up, 85% of patients randomised to the dasatinib group and 81% of patients randomised to the imatinib group were still receiving first-line treatment. Discontinuation within 12 months due to disease progression occurred in 3% of dasatinib - treated patients and 5% of imatinib-treated patients.

With a minimum of 60 months follow-up, 60% of patients randomised to the dasatinib group and 63% of patients randomised to the imatinib group were still receiving first-line treatment. Discontinuation within 60 months due to disease progression occurred in 11% of dasatinib-treated patients and 14% of imatinib-treated patients.

Efficacy results are presented in Table 9. A statistically significantly greater proportion of patients in the dasatinib group achieved a cCCyR compared with patients in the imatinib group within the first 12 months of treatment. Efficacy of dasatinib was consistently demonstrated across different subgroups, including age, gender, and baseline Hasford score.

able 9: Efficacy results from a pML	phase 5 study of newly dia	ignosed patients with en	nome phase
	Dasatinib n= 259	imatinib n= 260	p-value
	Response rate (95% CI)		
Cytogenetic response			
within 12 months			
cCCyR ^a	76.8% (71.2–81.8)	66.2% (60.1–71.9)	p< 0.007*
CCyR ^b	85.3% (80.4-89.4)	73.5% (67.7-78.7)	_
within 24 months			
cCCyR ^a	80.3%	74.2%	_
$CCyR^b$	87.3%	82.3%	_
within 36 months			
cCCyR ^a	82.6%	77.3%	
CCyR ^b	88.0%	83.5%	_
within 48 months			
cCCyR ^a	82.6%	78.5%	
CCyR ^b	87.6%	83.8%	_
within 60 months			

cCCyR ^a	83.0%	78.5%	_	
CCyR ^b	88.0%	83.8%	_	
Major molecular response ^c				
12 months	52.1% (45.9–58.3)	33.8% (28.1–39.9)	p< 0.00003*	
24 months	64.5% (58.3-70.3)	50% (43.8-56.2)	_	
36 months	69.1% (63.1-74.7)	56.2% (49.9-62.3)	_	
48 months	75.7% (70.0-80.8)	62.7% (56.5-68.6)	_	
60 months	76.4% (70.8-81.5)	64.2% (58.1-70.1)	p=0.0021	
	Hazard ratio (HR)			
	within 12 months (99.99% CI)			
Time-to cCCyR	1.55 (1	1.0-2.3)	p< 0.0001*	
Time-to MMR	2.01 (1	2.01 (1.2-3.4)		
Durability of cCCyR	0.7 (0.4-1.4)		p< 0.035	
	withi	in 24 months (95% CI)		
Time-to cCCyR	1.49 (1.	1.49 (1.22-1.82)		
Time-to MMR	1.69 (1.34-2.12)		_	
Durability of cCCyR	0.77 (0.55-1.10)		_	
	withi	in 36 months (95% CI)		
Time-to cCCyR	1.48 (1.22-1.80)		_	
Time-to MMR	1.59 (1.	1.59 (1.28-1.99)		
Durability of cCCyR	0.77 (0.53-1.11)		_	
	within 48 months (95% CI)			
Time-to cCCyR	1.45 (1.	20-1.77)	_	
Time-to MMR	1.55 (1.	1.55 (1.26-1.91)		
Durability of cCCyR	0.81 (0.56-1.17)			
	within 60 months (95% CI)			
Time-to cCCyR	1.46 (1.20-1.77)		p=0.0001	
Time-to MMR	1.54 (1.25-1.89)		p<0.0001	
Durability of cCCyR	0.79 (0.55-1.13)		p=0.1983	

^a Confirmed complete cytogenetic response (cCCyR) is defined as a response noted on two consecutive occasions (at least 28 days apart).

^b Complete cytogenetic response (CCyR) is based on a single bone marrow cytogenetic evaluation.

 $^{^{}c}$ Major molecular response (at any time) was defined as BCR ABL ratios \leq 0.1% by RQ PCR in peripheral blood samples standardised on the International scale. These are cumulative rates representing minimum follow up for the timeframe specified.

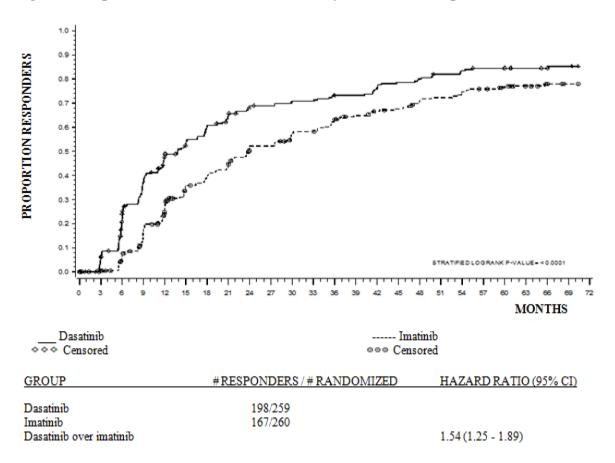
*Adjusted for Hasford Score and indicated statistical significance at a pre-defined nominal level of significance.

CI = confidence interval

After 60 months of follow-up, median time to cCCyR was 3.1 months in the dasatinib group and 5.8 months in the imatinib group in patients with a confirmed CCyR. Median time to MMR after 60 months of follow-up was 9.3 months in the dasatinib group and 15.0 months in the imatinib group in patients with a MMR. These results are consistent with those seen at 12, 24 and 36 months.

The time to MMR is displayed graphically in Figure 1. The time to MMR was consistently shorter in dasatinib-treated patients compared with imatinib-treated patients.

Figure 1: Kaplan-Meier estimate of time to major molecular response (MMR)

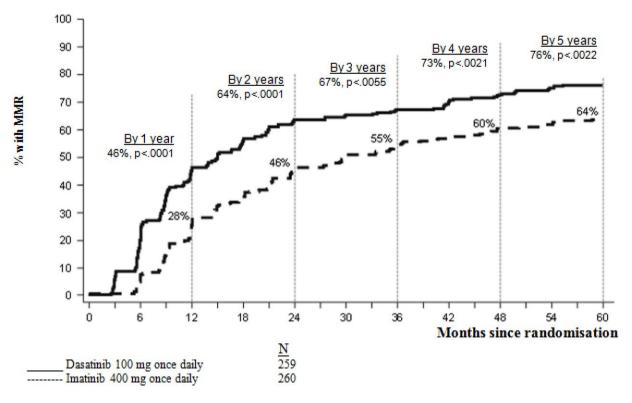


The rates of cCCyR in the dasatinib and imatinib treatment groups, respectively, within 3 months (54% and 30%), 6 months (70% and 56%), 9 months (75% and 63%), 24 months (80% and 74%), 36 months (83% and 77%), 48 months (83% and 79%) and 60 months (83% and 79%) were consistent with the primary endpoint. The rates of MMR in the dasatinib and imatinib treatment groups, respectively, within 3 months (8% and 0.4%), 6 months (27% and 8%), 9

months (39% and 18%), 12 months (46% and 28%), 24 months (64% and 46%), 36 months (67% and 55%), 48 months (73% and 60%) and 60 months (76% and 64%)were also consistent with the primary endpoint.

MMR rates by specific time point are displayed graphically in Figure 2. Rates of MMR were consistently higher in dasatinib-treated patients compared with imatinib-treated patients.

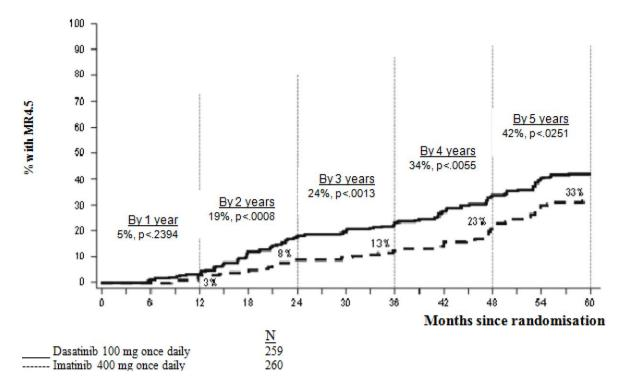
Figure 2: MMR rates over time - all randomised patients in a phase 3 study of newly diagnosed patients with chronic phase CML



The proportion of patients achieving BCR-ABL ratio of $\leq 0.01\%$ (4-log reduction) at any time was higher in the dasatinib group compared to the imatinib group (54.1% versus 45%). The proportion of patients achieving BCR-ABL ratio of $\leq 0.0032\%$ (4.5-log reduction) at any time was higher in the dasatinib group compared to the imatinib group (44% versus 34%).

MR 4.5 rates over time are displayed graphically in Figure 3. Rates of MR4.5 over time were consistently higher in dasatinib-treated patients compared with imatinib-treated patients.

Figure 3: MR4.5 rates over time - all randomised patients in a phase 3 study of newly diagnosed patients with chronic phase CML



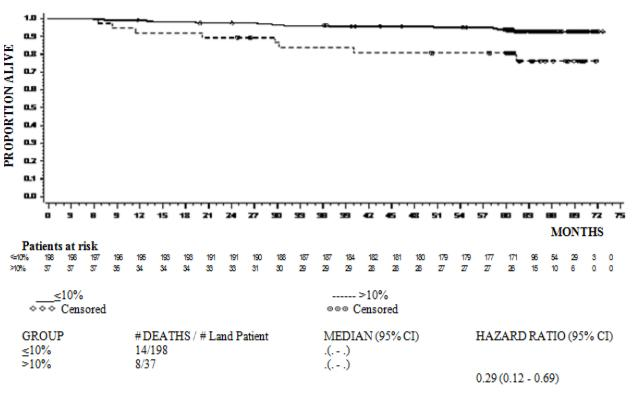
The rate of MMR at any time in each risk group determined by Hasford score was higher in the dasatinib group compared with the imatinib group (low risk: 90% and 69%; intermediate risk: 71% and 65%; high risk: 67% and 54%, respectively).

In an additional analysis, more dasatinib-treated patients (84%) achieved early molecular response (defined as BCR-ABL levels \leq 10% at 3 months) compared with imatinib-treated patients (64%). Patients achieving early molecular response had a lower risk of transformation, higher rate of progression-free survival (PFS) and higher rate of overall survival (OS), as shown in Table 10.

Table 10: Dasatinib patients with BCR-ABL ≤ 10% and > 10% at 3 months					
Dasatinib N = 235	Patients with BCR-ABL ≤ 10% at 3 months	Patients with BCR-ABL > 10% at 3 months			
Number of patients (%)	198 (84.3)	37 (15.7)			
Transformation at 60 months, n/N (%)	6/198 (3.0)	5/37 (13.5)			
Rate of PFS at 60 months (95% CI)	92.0% (89.6, 95.2)	73.8% (52.0, 86.8)			
Rate of OS at 60 months (95% CI)	93.8% (89.3, 96.4)	80.6% (63.5, 90.2)			

The OS rate by specific time point is displayed graphically in Figure 4. Rate of OS was consistently higher in dasatinib treated patients who achieved BCR-ABL level $\leq 10\%$ at 3 months than those who did not.

Figure 4: Landmark plot for overall survival for dasatinib by BCR-ABL level ($\leq 10\%$ or > 10%) at 3 months in a phase 3 study of newly diagnosed patients with chronic phase CML



Disease progression was defined as increasing white blood cells despite appropriate therapeutic management, loss of CHR, partial CyR or CCyR, progression to accelerated phase or blast phase, or death. The estimated 60-month PFS rate was 88.9% (CI: 84% - 92.4%) for both the dasatinib and imatinib treatment groups. At 60 months, transformation to accelerated or blast phase occurred in fewer dasatinib-treated patients (n=8; 3%) compared with imatinib-treated patients (n=15; 5.8%). The estimated 60-month survival rates for dasatinib and imatinib-treated patients were 90.9% (CI: 86.6% - 93.8%) and 89.6% (CI: 85.2% - 92.8%), respectively. There was no difference in OS (HR 1.01, 95% CI: 0.58-1.73, p= 0.9800) and PFS (HR 1.00, 95% CI: 0.58-1.72, p = 0.9998) between dasatinib and imatinib.

In patients who report disease progression or discontinue dasatinib or imatinib therapy, BCR-ABL sequencing was performed on blood samples from patients where these are available. Similar rates of mutation were observed in both the treatment arms. The mutations detected among the dasatinib-treated patients were T315I, F317I/L and V299L. A different spectrum of mutation was detected in the imatinib treatment arm. Dasatinib does not appear to be active against the T315I mutation, based on *in vitro* data.

Chronic phase CML - Resistance or intolerance to prior imatinib therapy

Two clinical studies were conducted in patients resistant or intolerant to imatinib; the primary efficacy endpoint in these studies was Major Cytogenetic Response (MCyR).

Study 1

An open-label, randomised, non-comparative multicentre study was conducted in patients who failed initial treatment with 400 or 600 mg imatinib. They were randomised (2:1) to either dasatinib (70 mg twice daily) or imatinib (400 mg twice daily). Crossover to the alternative treatment arm was allowed if patients showed evidence of disease progression or intolerance that could not be managed by dose modification. The primary endpoint was MCyR at 12 weeks. Results are available for 150 patients: 101 were randomised to dasatinib and 49 to imatinib (all imatinib-resistant). The median time from diagnosis to randomisation was 64 months in the dasatinib group and 52 months in the imatinib group. All patients were extensively pretreated. Prior complete haematologic response (CHR) to imatinib was achieved in 93% of the overall patient population. A prior MCyR to imatinib was achieved in 28% and 29% of the patients in the dasatinib and imatinib arms, respectively.

Median duration of treatment was 23 months for dasatinib (with 44% of patients treated for > 24 months to date) and 3 months for imatinib (with 10% of patients treated for > 24 months to date). Ninety-three percent of patients in the dasatinib arm and 82% of patients in the imatinib arm achieved a CHR prior to crossover.

At 3 months, a MCyR occurred more often in the dasatinib arm (36%) than in the imatinib arm (29%). Notably, 22% of patients reported a complete cytogenetic response (CCyR) in the dasatinib arm while only 8% achieved a CCyR in the imatinib arm. With longer treatment and follow-up (median of 24 months), MCyR was achieved in 53% of the dasatinib-treated patients (CCyR in 44%) and 33% of the imatinib-treated patients (CCyR in 18%) prior to crossover. Among patients who had received imatinib 400 mg prior to study entry, MCyR was achieved in 61% of patients in the dasatinib arm and 50% in the imatinib arm.

Based on the Kaplan-Meier estimates, the proportion of patients who maintained MCyR for 1 year was 92% (95% CI: [85%-100%]) for dasatinib (CCyR 97%, 95% CI: [92%-100%]) and 74% (95% CI: [49%-100%]) for imatinib (CCyR 100%). The proportion of patients who maintained MCyR for 18 months was 90% (95% CI: [82%-98%]) for dasatinib (CCyR 94%, 95% CI: [87%-100%]) and 74% (95% CI: [49%-100%]) for imatinib (CCyR 100%).

Based on the Kaplan-Meier estimates, the proportion of patients who had progression-free survival (PFS) for 1 year was 91% (95% CI: [85%-97%]) for dasatinib and 73% (95% CI: [54%-91%]) for imatinib. The proportion of patients who had PFS at 2 years was 86% (95% CI: [78%-93%]) for dasatinib and 65% (95% CI: [43%-87%]) for imatinib.

A total of 43% of the patients in the dasatinib arm, and 82% in the imatinib arm had treatment failure, defined as disease progression or cross-over to the other treatment (lack of response, intolerance of study medicinal product, etc.).

The rate of major molecular response (defined as BCR-ABL/control transcripts $\leq 0.1\%$ by RQ-PCR in peripheral blood samples) prior to crossover was 29% for dasatinib and 12% for imatinib.

Study 2

An open-label, single-arm, multicentre study was conducted in patients resistant or intolerant to imatinib (i.e. patients who experienced significant toxicity during treatment with imatinib that precluded further treatment).

A total of 387 patients received dasatinib 70 mg twice daily (288 resistant and 99 intolerant). The median time from diagnosis to start of treatment was 61 months. The majority of the patients (53%) had received prior imatinib treatment for more than 3 years. Most resistant patients (72%) had received > 600 mg imatinib. In addition to imatinib, 35% of patients had received prior cytotoxic chemotherapy, 65% had received prior interferon, and 10% had received a prior stem cell transplant. Thirty-eight percent of patients had baseline mutations known to confer imatinib resistance. Median duration of treatment on dasatinib was 24 months with 51% of patients treated for > 24 months to date. Efficacy results are reported in Table 11. MCyR was achieved in 55% of imatinib-resistant patients and 82% of imatinib-intolerant patients. With a minimum of 24 months follow-up, 21 of the 240 patients who had achieved a MCyR had progressed and the median duration of MCyR had not been reached.

Based on the Kaplan-Meier estimates, 95% (95% CI: [92%-98%]) of the patients maintained MCyR for 1 year and 88% (95% CI: [83%-93%]) maintained MCyR for 2 years. The proportion of patients who maintained CCyR for 1 year was 97% (95% CI: [94%-99%]) and for 2 years was 90% (95% CI: [86%-95%]). Forty-two percent of the imatinib-resistant patients with no prior MCyR to imatinib (n= 188) achieved a MCyR with dasatinib.

There were 45 different BCR-ABL mutations in 38% of patients enrolled in this study. Complete haematologic response or MCyR was achieved in patients harbouring a variety of BCR-ABL mutations associated with imatinib resistance except T315I. The rates of MCyR at 2 years were similar whether patients had any baseline BCR-ABL mutation, P-loop mutation, or no mutation (63%, 61% and 62%, respectively).

Among imatinib-resistant patients, the estimated rate of PFS was 88% (95% CI: [84%-92%]) at 1 year and 75% (95% CI: [69%-81%]) at 2 years. Among imatinib-intolerant patients, the estimated rate of PFS was 98% (95% CI: [95%-100%]) at 1 year and 94% (95% CI: [88%-99%]) at 2 years.

The rate of major molecular response at 24 months was 45% (35% for imatinib-resistant patients and 74% for imatinib-intolerant patients).

Accelerated phase CML

An open-label, single-arm, multicentre study was conducted in patients intolerant or resistant to imatinib. A total of 174 patients received dasatinib 70 mg twice daily (161 resistant and 13 intolerant to imatinib). The median time from diagnosis to start of treatment was 82 months.

Median duration of treatment on dasatinib was 14 months with 31% of patients treated for > 24 months to date. The rate of major molecular response (assessed in 41 patients with a CCyR) was 46% at 24 months. Further efficacy results are reported in Table 11.

Myeloid blast phase CML

An open-label, single-arm, multicentre study was conducted in patients intolerant or resistant to imatinib. A total of 109 patients received dasatinib 70 mg twice daily (99 resistant and 10 intolerant to imatinib). The median time from diagnosis to start of treatment was 48 months. Median duration of treatment on dasatinib was 3.5 months with 12% of patients treated for > 24 months to date. The rate of major molecular response (assessed in 19 patients with a CCyR) was 68% at 24 months. Further efficacy results are reported in Table 11.

<u>Lymphoid blast phase CML and Ph+ ALL</u>

An open-label, single-arm, multicentre study was conducted in patients with lymphoid blast phase CML or Ph+ ALL who were resistant or intolerant to prior imatinib therapy. A total of 48 patients with lymphoid blast CML received dasatinib 70 mg twice daily (42 resistant and 6 intolerant to imatinib). The median time from diagnosis to start of treatment was 28 months. Median duration of treatment on dasatinib was 3 months with 2% treated for > 24 months to date. The rate of major molecular response (all 22 treated patients with a CCyR) was 50% at 24 months. In addition, 46 patients with Ph+ ALL received dasatinib 70 mg twice daily (44 resistant and 2 intolerant to imatinib). The median time from diagnosis to start of treatment was 18 months. Median duration of treatment on dasatinib was 3 months with 7% of patients treated for > 24 months to date. The rate of major molecular response (all 25 treated patients with a CCyR) was 52% at 24 months. Further efficacy results are reported in Table 11. Of note, major haematologic responses (MaHR) were achieved quickly (most within 35 days of first dasatinib administration for patients with lymphoid blast CML, and within 55 days for patients with Ph+ ALL).

Table 11: Efficacy in phase II Dasatinib single-arm clinical studies ^a					
	Chronic (n= 387)	Accelerated (n= 174)	Myeloid blast (n= 109)	Lymphoid blast (n= 48)	Ph+ ALL (n= 46)
Haematologic response rate ^b (%)					
MaHR (95% CI)	n/a	64% (57-72)	33% (24-43)	35% (22-51)	41% (27-57)
CHR (95% CI)	91% (88-94)	50% (42-58)	26% (18-35)	29% (17-44)	35% (21-50)
NEL (95% CI)	n/a	14% (10-21)	7% (3-14)	6% (1-17)	7% (1-18)
Duration of MaHR (%; Kaplan-Meier estimates)					

1 year	n/a	79% (71-87)	71% (55-87)	29% (3-56)	32% (8-56)
2 year	n/a	60% (50-70)	41% (21-60)	10% (0-28)	24% (2-47)
Cytogenetic response ^c (%)					
MCyR (95% CI)	62% (57-67)	40% (33-48)	34% (25-44)	52% (37-67)	57% (41-71)
CCyR (95% CI)	54% (48-59)	33% (26-41)	27% (19-36)	46% (31-61)	54% (39-69)
Survival (%; Kaplan-Meier estimates)					
Progression-Free 1 year	91% (88-94)	64% (57-72)	35% (25-45)	14% (3-25)	21% (9-34)
2 year	80% (75-84)	46% (38-54)	20% (11-29)	5% (0-13)	12% (2-23)
Overall 1 year	97% (95-99)	83% (77-89)	48% (38-59)	30% (14-47)	35% (20-51)
2 year	94% (91-97)	72% (64-79)	38% (27-50)	26% (10-42)	31% (16-47)

Data described in this table are from studies using a starting dose of 70 mg twice daily. See section 4.2 for the recommended starting dose.

CHR (chronic CML): WBC \leq institutional ULN, platelets < 450,000/mm³, no blasts or promyelocytes in peripheral blood, < 5% myelocytes plus metamyelocytes in peripheral blood, basophils in peripheral blood < 20%, and no extramedullary involvement.

CHR (advanced CML/Ph+ ALL): WBC \leq institutional ULN, ANC \geq 1,000/mm³, platelets \geq 100,000/mm³, no blasts or promyelocytes in peripheral blood, bone marrow blasts \leq 5%, < 5% myelocytes plus metamyelocytes in peripheral blood, basophils in peripheral blood < 20%, and no extramedullary involvement.

NEL: same criteria as for CHR but ANC \geq 500/mm³ and < 1,000/mm³, or platelets \geq 20,000/mm³ and \leq 100,000/mm³.

n/a = not applicable; CI = confidence interval; ULN = upper limit of normal range.

The outcome of patients with bone marrow transplantation after dasatinib treatment has not been fully evaluated.

^a Numbers in bold font are the results of primary endpoints.

^b Haematologic response criteria (all responses confirmed after 4 weeks): Major haematologic response (MaHR) = complete haematologic response (CHR) + no evidence of leukaemia (NEL).

^c Cytogenetic response criteria: complete (0% Ph+ metaphases) or partial (> 0%-35%). MCyR (0%-35%) combines both complete and partial responses.

Phase III clinical studies in patients with CML in chronic, accelerated, or myeloid blast phase, and Ph+ ALL who were resistant or intolerant to imatinib

Two randomised, open-label studies were conducted to evaluate the efficacy of dasatinib administered once daily compared with dasatinib administered twice daily. Results described below are based on a minimum of 2 years and 7 years follow-up after the start of dasatinib therapy.

Study 1

In the study in chronic phase CML, the primary endpoint was MCyR in imatinib-resistant patients. The main secondary endpoint was MCyR by total daily dose level in the imatinib-resistant patients. Other secondary endpoints included duration of MCyR, PFS, and overall survival. A total of 670 patients, of whom 497 were imatinib-resistant, were randomised to the dasatinib 100 mg once daily, 140 mg once daily, 50 mg twice daily, or 70 mg twice daily group. The median duration of treatment for all patients still on therapy with a minimum of 5 years of follow-up (n=205) was 59 months (range 28-66 months). Median duration of treatment for all patients at 7 years of follow-up was 29.8 months (range < 1-92.9 months).

Efficacy was achieved across all dasatinib treatment groups with the once daily schedule demonstrating comparable efficacy (non-inferiority) to the twice daily schedule on the primary efficacy endpoint (difference in MCyR 1.9%; 95% confidence interval [-6.8% - 10.6%]); however, the 100 mg once daily regimen demonstrated improved safety and tolerability. Efficacy results are presented in Tables 12 and 13.

Table 12: Efficacy of dasatinib in phase III dose-optimization study: imatinib resistant or intolerant chronic phase CML $(2\text{-year results})^a$			
All patients	n=167		
Imatinib-resistant patients	n=124		
Haematologic response rate ^b (%) (95	% CI)		
CHR	92% (86–95)		
Cytogenetic response ^c (%) (95% CI)			
MCyR			
All patients	63% (56–71)		
Imatinib-resistant patients	59% (50–68)		
CCyR			
All patients	50% (42–58)		
Imatinib-resistant patients	44% (35–53)		

Major molecular response in patients achieving CCyR ^d (%) (95% CI)			
All patients	69% (58–79)		
Imatinib-resistant patients	72% (58–83)		

^a Results reported in recommended starting dose of 100 mg once daily.

Table 13: Long term efficacy of dasatinib in phase 3 dose optimisation study: imatinib resistant or intolerant chronic phase CML patients^a Minimum follow-up period 1 year 2 years 5 years 7 years Major molecular response NA 37% (57/154) 44% (71/160) 46% (73/160) All patients Imatinib-resistant patients NA 35% (41/117) 42% (50/120) 43% (51/120) Imatinib-intolerant patients NA 43% (16/37) 53% (21/40) 55% (22/40) Progression-free survival^b All patients 90% (86, 95) 80% (73, 87) 51% (41, 60) 42% (33, 51) Imatinib-resistant patients 88% (82, 94) 77% (68, 85) 49% (39, 59) 39% (29, 49) 97% (92, 100) 87% (76, 99) Imatinib-intolerant patients 56% (37, 76) 51% (32, 67) Overall survival All patients 96% (93, 99) 91% (86, 96) 78% (72, 85) 65% (56, 72) Imatinib-resistant patients 94% (90, 98) 89% (84, 95) 77% (69, 85) 63% (53, 71) Imatinib-intolerant patients 100% (100, 100) 95% (88, 100) 82% (70, 94) 70% (52, 82)

^b Haematologic response criteria (all responses confirmed after 4 weeks): Complete haematologic response (CHR) (chronic CML): WBC ≤ institutional ULN, platelets <450,000/mm³, no blasts or promyelocytes in peripheral blood, <5% myelocytes plus metamyelocytes in peripheral blood, basophils in peripheral blood <20%, and no extramedullary involvement.

^c Cytogenetic response criteria: complete (0% Ph+ metaphases) or partial (>0%-35%). MCyR (0%-35%) combines both complete and partial responses.

^d Major molecular response criteria: Defined as BCR-ABL/control transcripts ≤0.1% by RQ-PCR in peripheral blood samples

^a Results reported in recommended starting dose of 100 mg once daily.

^b Progression was defined as increasing WBC count, loss of CHR or MCyR, ≥30% increase in Ph+ metaphases, confirmed AP/BP disease or death. PFS was analysed on an intent-to-treat principle and patients were followed to events including subsequent therapy.

Based on the Kaplan-Meier estimates, the proportion of patients treated with dasatinib 100 mg once daily who maintained MCyR for 18 months was 93% (95% CI: [88%-98%]).

Efficacy was also assessed in patients who were intolerant to imatinib. In this population of patients who received 100 mg once daily, MCyR was achieved in 77% and CCyR in 67%.

Study 2

In the study in advanced phase CML and Ph+ ALL, the primary endpoint was MaHR. A total of 611 patients were randomised to either the dasatinib 140 mg once daily or 70 mg twice daily group. Median duration of treatment was approximately 6 months (range 0.03-31 months).

The once daily schedule demonstrated comparable efficacy (non-inferiority) to the twice daily schedule on the primary efficacy endpoint (difference in MaHR 0.8%; 95% confidence interval [-7.1% - 8.7%]); however, the 140 mg once daily regimen demonstrated improved safety and tolerability.

Response rates are presented in Table 14.

Table 14: Efficacy of dasatinib in phase III dose-optimisation study: advanced phase CML and
Ph+ ALL (2 year results) ^a

	Accelerated	Myeloid blast	Lymphoid blast	Ph+ALL
	(n=158)	(n= 75)	(n=33)	(n= 40)
MaHR ^b	66%	28%	42%	38%
(95% CI)	(59-74)	(18-40)	(26-61)	(23-54)
CHR ^b	47%	17%	21%	33%
(95% CI)	(40-56)	(10-28)	(9-39)	(19-49)
NEL ^b	19%	11%	21%	5%
(95% CI)	(13-26)	(5-20)	(9-39)	(1-17)
MCyR ^c	39%	28%	52%	70%
(95% CI)	(31-47)	(18-40)	(34-69)	(54-83)
CCyR	32%	17%	39%	50%
(95% CI)	(25-40)	(10-28)	(23-58)	(34-66)

^a Results reported in recommended starting dose of 140 mg once daily (see section 4.2).

^b Haematologic response criteria (all responses confirmed after 4 weeks): Major haematologic response (MaHR) = complete haematologic response (CHR) + no evidence of leukaemia (NEL).

CHR: WBC \leq institutional ULN, ANC \geq 1,000/mm³, platelets \geq 100,000/mm³, no blasts or promyelocytes in peripheral blood, bone marrow blasts \leq 5%, < 5% myelocytes plus metamyelocytes in peripheral blood, basophils in peripheral blood < 20%, and no extramedullary involvement.

NEL: same criteria as for CHR but ANC $\geq 500/\text{mm}^3$ and $< 1,000/\text{mm}^3$, or platelets $\geq 20,000/\text{mm}^3$ and $\leq 100,000/\text{mm}^3$.

^c MCyR combines both complete (0% Ph+ metaphases) and partial (> 0%-35%) responses.

CI = confidence interval; ULN = upper limit of normal range.

In patients with accelerated phase CML treated with the 140 mg once daily regimen, the median duration of MaHR and the median overall survival was not reached and the median PFS was 25 months.

In patients with myeloid blast phase CML treated with the 140 mg once daily regimen, the median duration of MaHR was 8 months, the median PFS was 4 months, and the median overall survival was 8 months. In patients with lymphoid blast phase CML treated with the 140 mg once daily regimen, the median duration of MaHR was 5 months, the median PFS was 5 months, and the median overall survival was 11 months.

In patients with Ph+ ALL treated with the 140 mg once daily regimen, the median duration of MaHR was 5 months the median PFS was 4 months, and the median overall survival was 7 months.

Paediatric population

Paediatric patients with CML

Among 130 patients with chronic phase CML (CML-CP) treated in two paediatric studies, a Phase I, open-label, nonrandomized dose-ranging trial and a Phase II, open-label, nonrandomized trial, 84 patients (exclusively from the Phase II trial) were newly diagnosed with CML-CP and 46 patients (17 from the Phase I trial and 29 from the Phase II trial) were resistant or intolerant to previous treatment with imatinib. Ninety-seven of the 130 paediatric patients with CML-CP were treated with dasatinib tablets 60 mg/m² once daily (maximum dose of 100 mg once daily for patients with high BSA). Patients were treated until disease progression or unacceptable toxicity.

Key efficacy endpoints were: complete cytogenetic response (CCyR), major cytogenetic response (MCyR) and major molecular response (MMR). Results are shown in Table 15.

Table 15: Efficacy of dasatinib in paediatric patients with CML-CP Cumulative response over time by minimum follow-up period					
•	3 months	6 months	12 months	24 months	
CCyR					
(95% CI)					
Newly diagnosed	43.1%	66.7%	96.1%	96.1%	
$(N=51)^a$	(29.3, 57.8)	(52.1, 79.2)	(86.5, 99.5)	(86.5, 99.5)	
Prior imatinib	45.7%	71.7%	78.3%	82.6%	
$(N = 46)^b$	(30.9, 61.0)	(56.5, 84.0)	(63.6, 89.1)	(68.6, 92.2)	
MCyR					
(95% CI)					
Newly diagnosed	60.8%	90.2%	98.0%	98.0%	
$(N = 51)^a$	(46.1, 74.2)	(78.6, 96.7)	(89.6, 100)	(89.6, 100)	
Prior imatinib	60.9%	82.6%	89.1%	89.1%	
$(N = 46)^b$	(45.4, 74.9)	(68.6, 92.2)	(76.4, 96.4)	(76.4, 96.4)	
MMR					
(95% CI)					
Newly diagnosed	7.8%	31.4%	56.9%	74.5%	
$(N=51)^a$	(2.2, 18.9)	(19.1, 45.9)	(42.2, 70.7)	(60.4, 85.7)	
Prior imatinib	15.2%	26.1%	39.1%	52.2%	
$(N = 46)^b$	(6.3, 28.9)	(14.3, 41.1)	(25.1, 54.6)	(36.9, 67.1)	

^a Patients from Phase II paediatric study of newly diagnosed CML-CP receiving oral tablet formulation

In the Phase I paediatric study, after a minimum of 7 years of follow-up among the 17 patients with imatinib-resistant or intolerant CML-CP, the median duration of PFS was 53.6 months and the rate of OS was 82.4%.

In the Phase II paediatric study, in patients receiving the tablet formulation, estimated 24-month PFS rate among the 51 patients with newly diagnosed CML-CP was 94.0% (82.6, 98.0), and 81.7% (61.4, 92.0) among the 29 patients with imatinib-resistant/intolerant CML-CP. After 24 months of follow-up, OS in newly diagnosed patients was 100%, and 96.6% in imatinib-resistant or intolerant patients.

^b Patients from Phase I and Phase II paediatric studies of imatinib-resistant or intolerant CML-CP receiving oral tablet formulation

In the Phase II paediatric study, 1 newly diagnosed patient and 2 imatinib-resistant or intolerant patients progressed to blast phase CML.

There were 33 newly diagnosed paediatric patients with CML-CP who received dasatinib powder for oral suspension at a dose of 72 mg/m². This dose represents 30% lower exposure compared to the recommended dose (see section 5.2. of Summary of Product Characteristics for dasatinib powder for oral suspension). In these patients, CCyR and MMR were CCyR: 87.9% [95% CI: (71.8-96.6)] and MMR: 45.5% [95% CI: (28.1-63.6)] at 12 months.

Among dasatinib-treated CML-CP paediatric patients previously exposed to imatinib, the mutations detected at the end of treatment were: T315A, E255K and F317L. However, E255K and F317L were also detected prior to treatment. There were no mutations detected in newly diagnosed CML-CP patients at the end of treatment.

Paediatric patients with ALL

The efficacy of dasatinib in combination with chemotherapy was evaluated in a pivotal study in paediatric patients over one year of age with newly diagnosed Ph+ ALL.

In this multicenter, historically-controlled Phase II study of dasatinib added to standard chemotherapy, 106 paediatric patients with newly diagnosed Ph+ ALL, of whom 104 patients had confirmed Ph+ ALL, received dasatinib at a daily dose of 60 mg/m² on a continuous dosing regimen for up to 24 months, in combination with chemotherapy. Eighty-two patients received dasatinib tablets exclusively and 24 patients received dasatinib powder for oral suspension at least once, 8 of whom received dasatinib powder for oral suspension exclusively. The backbone chemotherapy regimen was the same as used in the AIEOP-BFM ALL 2000 trial (chemotherapeutic standard multi-agent chemotherapy protocol). The primary efficacy endpoint was 3-year event-free survival (EFS), which was 65.5% (55.5, 73.7).

The minimal residual disease (MRD) negativity rate assessed by Ig/TCR rearrangement was 71.7% by the end of consolidation in all treated patients. When this rate was based on the 85 patients with evaluable Ig/TCR assessments, the estimate was 89.4%. The MRD negativity rates at the end of induction and consolidation as measured by flow cytometry were 66.0% and 84.0%, respectively.

5.2 Pharmacokinetic properties

The pharmacokinetics of dasatinib were evaluated in 229 adult healthy subjects and in 84 patients.

Absorption

Dasatinib is rapidly absorbed in patients following oral administration, with peak concentrations between 0.5-3 hours. Following oral administration, the increase in the mean exposure (AUC_{τ}) is

approximately proportional to the dose increment across doses ranging from 25 mg to 120 mg twice daily. The overall mean terminal half-life of dasatinib is approximately 5-6 hours in patients.

Data from healthy subjects administered a single 100 mg dose of dasatinib 30 minutes following a high-fat meal indicated a 14% increase in the mean AUC of dasatinib. A low-fat meal 30 minutes prior to dasatinib resulted in a 21% increase in the mean AUC of dasatinib. The observed food effects do not represent clinically relevant changes in exposure. Dasatinib exposure variability is higher under fasted conditions (47% CV) compared to light-fat meal (39% CV) and high-fat meal (32% CV) conditions.

Based on the patient population PK analysis, variability in dasatinib exposure was estimated to be mainly due to inter-occasion variability in bioavailability (44% CV) and, to a lesser extent, due to inter-individual variability in bioavailability and inter-individual variability in clearance (30% and 32% CV, respectively). The random inter-occasion variability in exposure is not expected to affect the cumulative exposure and efficacy or safety.

Distribution

In patients, dasatinib has a large apparent volume of distribution (2,505 L), coefficient of variation (CV% 93%), suggesting that the medicinal product is extensively distributed in the extravascular space. At clinically relevant concentrations of dasatinib, binding to plasma proteins was approximately 96% on the basis of *in vitro* experiments.

Biotransformation

Dasatinib is extensively metabolised in humans with multiple enzymes involved in the generation of the metabolites. In healthy subjects administered 100 mg of [14C]-labelled dasatinib, unchanged dasatinib represented 29% of circulating radioactivity in plasma. Plasma concentration and measured *in vitro* activity indicate that metabolites of dasatinib are unlikely to play a major role in the observed pharmacology of the product. CYP3A4 is a major enzyme responsible for the metabolism of dasatinib.

Elimination

The mean terminal half-life of dasatinib is 3 hours to 5 hours. The mean apparent oral clearance is 363.8 L/hr (CV% 81.3%).

Elimination is predominantly in the faeces, mostly as metabolites. Following a single oral dose of [14C]-labelled dasatinib, approximately 89% of the dose was eliminated within 10 days, with 4% and 85% of the radioactivity recovered in the urine and faeces, respectively. Unchanged dasatinib accounted for 0.1% and 19% of the dose in urine and faeces, respectively, with the remainder of the dose as metabolites.

Hepatic and renal impairment

The effect of hepatic impairment on the single-dose pharmacokinetics of dasatinib was assessed in 8 moderately hepatic-impaired subjects who received a 50 mg dose and 5 severely hepatic-impaired subjects who received a 20 mg dose compared to matched healthy subjects who received a 70 mg dose of dasatinib. The mean C_{max} and AUC of dasatinib adjusted for the 70 mg dose were decreased by 47% and 8%, respectively, in subjects with moderate hepatic impairment compared to subjects with normal hepatic function. In severely hepatic-impaired subjects, the mean C_{max} and AUC adjusted for the 70 mg dose were decreased by 43% and 28%, respectively, compared to subjects with normal hepatic function (see sections 4.2 and 4.4).

Dasatinib and its metabolites are minimally excreted via the kidney.

Paediatric population

The pharmacokinetics of dasatinib have been evaluated in 104 paediatric patients with leukaemia or solid tumours (72 who received the tablet formulation and 32 who received the powder for oral suspension).

In a paediatric pharmacokinetics study, dose-normalized dasatinib exposure (C_{avg} , C_{min} and C_{max}) appears similar between 21 patients with CP-CML and 16 patients with Ph+ ALL.

Pharmacokinetics of the tablet formulation of dasatinib were evaluated for 72 paediatric patients with relapsed or refractory leukaemia or solid tumours at oral doses ranging from 60 to 120 mg/m² once daily and 50 to 110 mg/m² twice daily. Data was pooled across two studies and showed that dasatinib was rapidly absorbed. Mean T_{max} was observed between 0.5 and 6 hours and mean half-life ranged from 2 to 5 hours across all dose levels and age groups. Dasatinib PK showed dose proportionality with a dose-related increase in exposure observed in paediatric patients. There was no significant difference of dasatinib PK between children and adolescents. The geometric means of dose-normalized dasatinib C_{max} , AUC (0-T), and AUC (INF) appeared to be similar between children and adolescents at different dose levels. A PPK model-based simulation predicted that the body weight tiered dosing recommendation described for the tablet, in section 4.2, is expected to provide similar exposure to a tablet dose of 60 mg/m². These data should be considered if patients are to switch from tablets to powder for oral suspension or vice versa.

5.3 Preclinical safety data

The non-clinical safety profile of dasatinib was assessed in a battery of *in vitro* and *in vivo* studies in mice, rats, monkeys, and rabbits.

The primary toxicities occurred in the gastrointestinal, haematopoietic, and lymphoid systems. Gastrointestinal toxicity was dose-limiting in rats and monkeys, as the intestine was a consistent target organ. In rats, minimal to mild decreases in erythrocyte parameters were accompanied by

bone marrow changes; similar changes occurred in monkeys at a lower incidence. Lymphoid toxicity in rats consisted of lymphoid depletion of the lymph nodes, spleen, and thymus, and decreased lymphoid organ weights. Changes in the gastrointestinal, haematopoietic and lymphoid systems were reversible following cessation of treatment.

Renal changes in monkeys treated for up to 9 months were limited to an increase in background kidney mineralisation. Cutaneous haemorrhage was observed in an acute, single-dose oral study in monkeys but was not observed in repeat-dose studies in either monkeys or rats. In rats, dasatinib inhibited platelet aggregation *in vitro* and prolonged cuticle bleeding time *in vivo*, but did not invoke spontaneous haemorrhage.

Dasatinib activity *in vitro* in hERG and Purkinje fiber assays suggested a potential for prolongation of cardiac ventricular repolarisation (QT interval). However, in an *in vivo* singledose study in conscious telemetered monkeys, there were no changes in QT interval or ECG wave form.

Dasatinib was not mutagenic in *in vitro* bacterial cell assays (Ames test) and was not genotoxic in an *in vivo* rat micronucleus study. Dasatinib was clastogenic *in vitro* to dividing Chinese Hamster Ovary (CHO) cells.

Dasatinib did not affect male or female fertility in a conventional rat fertility and early embryonic development study, but induced embryolethality at dose levels approximating human clinical exposures. In embryofoetal development studies, dasatinib likewise induced embryolethality with associated decreases in litter size in rats, as well as foetal skeletal alterations in both rats and rabbits. These effects occurred at doses that did not produce maternal toxicity, indicating that dasatinib is a selective reproductive toxicant from implantation through the completion of organogenesis.

In mice, dasatinib induced immunosuppression, which was dose-related and effectively managed by dose reduction and/or changes in dosing schedule. Dasatinib had phototoxic potential in an *in vitro* neutral red uptake phototoxicity assay in mouse fibroblasts. Dasatinib was considered to be non-phototoxic *in vivo* after a single oral administration to female hairless mice at exposures up to 3-fold the human exposure following administration of the recommended therapeutic dose (based on AUC).

In a two-year carcinogenicity study, rats were administered oral doses of dasatinib at 0.3, 1, and 3 mg/kg/day. The highest dose resulted in a plasma exposure (AUC) level generally equivalent to the human exposure at the recommended range of starting doses from 100 mg to 140 mg daily. A statistically significant increase in the combined incidence of squamous cell carcinomas and papillomas in the uterus and cervix of high-dose females and of prostate adenoma in low-dose males was noted. The relevance of the findings from the rat carcinogenicity study for humans is not known.

6. Pharmaceutical particulars

6.1 List of excipients

Tablet core

Lactose monohydrate, Microcrystalline cellulose, Croscarmellose sodium, Hydroxypropylcellulose, Magnesium stearate

Film-coating

Opadry white

6.2 Incompatibilities

Not applicable.

6.3 Shelf life

2 years.

6.4 Special precautions for storage

This medicinal product does not require any special storage conditions.

6.5 Nature and contents of container

Tykodas 50 mg and 70 mg film-coated tablets

Alu/Alu blisters.

Carton containing 30 film-coated tablets (3 blisters of 10 film-coated tablets each).

6.6 Special precautions for disposal and other handling

The film-coated tablets consist of a core tablet, surrounded by a film-coating to prevent exposure of healthcare professionals to the active substance. The use of latex or nitrile gloves for appropriate disposal when handling tablets that are inadvertently crushed or broken is recommended, to minimise the risk of dermal exposure.

7. Marketing authorisation holder

MEGA Lifesciences Public Company Limited.

Samutprakarn Thailand.

8. Marketing authorisation number(s)

[To be completed]

9. Date of first authorisation

[To be completed]

10. Date of revision of the text

June 2022